


Complete Financial Statements

June 30, 2016



MANAGEMENT REPORT

We present the Management Report and the Financial Statements of Itaúsa – Investimentos Itaú S.A. (Itaúsa) and its subsidiaries for the period from January to June 2016 (1H16), prepared in accordance with the standards established by the Accounting Pronouncements Committee (CPC) and approved by the Brazilian Securities and Exchange Commission (CVM), as well as the International Financial Reporting Standards (IFRS).

The Financial Statements were audited by BDO RCS Auditores Independentes S/S (BDO) as independent auditors in attendance to the statutory requirements, including the Brazilian Securities and Exchange Commission (CVM) policy, and have received an unqualified opinion from the external auditor. The financial statements were approved by the Fiscal Council. In compliance with the Corporate Governance practices, these financial statements were also reviewed by PricewaterhouseCoopers Auditores Independentes (PwC) as independent auditors of the Conglomerate, including the parent company of Itaúsa.

The financial statements were made available to the CVM and to BM&FBovespa.

1) ECONOMIC ENVIRONMENT

The developed countries continue posting moderate growth. In the United States, GDP grew 2.2% in the twelve-month period until March 2016. Unemployment rate fell to 4.9% on average in the second quarter of 2016, compared to 5.4% in the same period of 2015.

In the Eurozone, GDP grew 0.6% in the 1Q16. Employment rates have increased in Europe, with unemployment rates falling to 10.1% in May 2016, from 11.0% in the same period of last year. In the United Kingdom, GDP posted a 2.0% annualized increase in 2016, whereas the unemployment rate fell to 4.8% in May from 5.7% in May of last year.

The perspective of growth in the emerging countries has improved. China's GDP grew 6.7% from the second quarter of 2016, the same pace of the previous quarter. Prices of commodities continued going up in the second quarter and posted an increase in the year, with adjustments in demand and offer beyond expectations.

In the domestic scenario, economic activity continued to slow down. GDP decreased 0.3% in the first quarter of the year as compared to the previous quarter. When compared to the same quarter of prior year, the reduction was 5.4%. Preliminary indicators suggest a new slowdown in the second quarter of this year. The reduction in the activity level has impacted the labor market. Unemployment increased from 8.3% in the second quarter of 2015 to 11.3% in the second quarter of 2016, measured by the Continuous Pnad (Continuous National Household Sample Survey).

The downward trend in the industry presents evidence that came to an end. In 2Q16, industrial production increased 1.2% from the previous quarter. Especially the production of capital goods rose 6.6%, accumulating six consecutive high. The industry confidence high and the adjustment of current inventories suggest continued recovery in industrial production in the second half.

Inflation measured by IPCA in 12 months fell to 8.8% until June, after closing last year at 10.7%. The reduction of inflation in the period was determined by regulated prices, which posted an increase of 9.9% in 12 months until June, much lower than the 18.1% in the closing of 2015. The increase in free prices reached 8.5% in the twelve-month period ended June, the same level of closing in 2015. The Central Bank of Brazil has maintained the basic interest rate at 14.25% since July of last year.

The Brazilian real appreciated against the U.S. dollar and closed June at R\$3.21/US\$ from R\$3.96/US\$ at the end of the previous year. The probable postponement in the increase in the U.S. interest rate, greater consensus about tax reforms and the conservative attitude of the Central Bank of Brazil have helped the Real. At the end of June, the Central Bank maintained a stock of currency swaps of approximately US\$62 billion and US\$376 billion of international reserves.

The annual change of the financial system credit balance was negative by 7.2% in June 2016, in actual terms, against a 0.8% increase in the previous year. Loans in the 12-month period through June 2016 fell 7.7%, in actual terms, against a 0.3% decrease in June 2015. Default rate for loans to individuals increased 40 bps in the last 12 months to 4.0% in June 2016. Loans to companies have recorded a rise in the default rate since January 2015, and reached 3.0% in June 2016 (2.3% in June 2015).

2) ITAÚSA HIGHLIGHTS

ITAÚSA

Corporate Events

Like in the last three years, the Annual and Extraordinary Stockholders' Meeting (A/ESM) of April 29, 2016 approved 10% bonus shares, with capitalization of revenue reserves, in the amount of R\$4,080 million. These bonus shares were assigned to stockholders free of charge, at the proportion of one (1) new share for each ten (10) shares of the same type held at the end of April 29, 2016.

Considering that quarterly dividends were maintained at R\$0.015 per share, the amounts paid quarterly to the stockholders were increased by 10% after the inclusion of new shares into their respective positions.

The cost attributed to the bonus shares was R\$6.04028937 per share, affecting the average price of the stockholders' portfolio. The new shares were credited on May 5, 2016.

Subsequent events

On July 14, 2016, Itaúsa purchased 26.8 million common shares of own issue in the total amount of R\$203.8 million, at the average price of R\$7.60 per share, to be held in treasury.

Itaúsa's Board of Directors resolved, on August 8, 2016:

- Raising the limits for the acquisition of own shares for up to 55,000,000 common shares. Taking into account the purchases of 26,819,000 common shares on July 14, 2016, the balance available for purchase until May 09, 2017 became 83,181,000 shares (28,181,000 common shares and 55,000,000 preferred shares).
- Declaring interest on own capital (JCP), on the value of R\$0.07900 per share (R\$0.06715 per share net of withholding income tax), that will be paid to shareholders on August 25, 2016, based on the closing stockholding position on August 12, 2016.

Itaúsa was listed again among the 200 largest Brazilian groups in the Exame Magazine special Issue of July 2016.

3) ITAÚSA ECONOMIC PERFORMANCE

MAIN INDICATORS OF ITAÚSA'S INDIVIDUAL RESULTS

As a holding company, Itaúsa's results are basically derived from its share of income, determined based on the results of its subsidiaries. We present below Itaúsa's share of income and result, taking into account the recurring events only (nonrecurring items are detailed on page 05).

					R\$ million
Recurring Share of Individual Income by Area	01/01 to 06/30/2016	%	01/01 to 06/30/2015	%	Change (%)
Financial Services Area	4,376	101.2%	4,284	100.0%	2.1%
Industrial Area	(54)	-1.2%	1	0.0%	-5500.0%
Duratex	(10)	-0.2%	37	0.9%	-127.0%
Elekeiroz	(24)	-0.6%	(15)	-0.4%	60.0%
Itautec	(20)	-0.5%	(21)	-0.5%	-4.8%
Others	1	0.0%	(3)	-0.1%	-133.3%
Recurring share of individual income	4,323	100.0%	4,282	100.0%	1.0%
Results of Itaúsa - net of taxes	(116)		(113)		
General Administrative Expenses	(20)		(18)		
Financial Income	36		50		
Tax Expenses	(161)		(180)		
Other Operating Revenues	7		6		
Income Tax / Social Contribution	22		29		
Recurring Net Income	4,207		4,169		0.9%
Non-Recurring results	(8)		(373)		
Net Income	4,199		3,796		10.6%

General and Administrative Expenses (G&A)

General and administrative expenses totaled R\$20 million from January to June 2016, accounting for 0.5% in relation to net income, an unchanged percentage from the same period of 2015.

Financial Income/Expenses

In the first half of 2016, Itaúsa recorded a positive net financial result of R\$36 million.

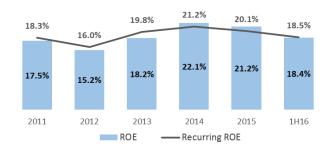
Tax expenses

Total tax expenses amounted to R\$161.0 million in the first six months of 2016. These expenses are basically composed of PIS and COFINS levied on financial income and on income from interest on capital received from investees.

Net income

Recurring net income for the period from January to June 2016 was R\$4,207 million, a 0.9% increase as compared to the same period of the previous year, with recurring return on average equity of 18.5%. Net income for the same period reached R\$4,199 million, with return of 18.4%.

Return on average equity - ROE



Liquidity

Itaúsa has a solid liquidity position. Total cash and cash equivalents, and financial assets held for trading reached R\$938 million at the end of June 2016.

The Company's indebtedness^(a) at June 30, 2016 was only 4.0%, and out of the total liabilities of R\$2.0 billion, R\$1.1 billion referred to dividends and interest on capital payable.

(a) (current and non-current liabilities/ total assets) x 100

MAIN INDICATORS OF RESULTS OF ITAÚSA CONSOLIDATED

R\$ million

	Parent	Parent company		ling interests	Consolidated	
	06/30/2016	06/30/2015	06/30/2016	06/30/2015	06/30/2016	06/30/2015
Net income	4,199	3,796	(19)	69	4,180	3,865
Recurring net income	4,207	4,169	(19)	69	4,188	4,238
Stockholders' equity	46,621	41,568	2,963	3,067	49,584	44,635
Annualized return on average equity (%)	18.4%	18.9%	-1.3%	4.5%	17.2%	17.8%
Annualized recurring return on average equity (%)	18.5%	20.7%	-1.3%	4.5%	17.3%	19.6%

MAIN FINANCIAL INDICATORS

			R\$ per share
Results per share - in R\$	06/30/2016	06/30/2015	Change (%)
Net income of parent company	0.57	0.51	10.7
Recurring net income of parent company	0.57	0.56	1.0
Book value of parent company	6.27	5.59	12.2
Dividends/ interest on capital, net	0.13	0.12	11.1
Price of preferred share (PN) (1)	7.54	8.09	-6.8
Market capitalization (2) - R\$ million	56,023	60,144	-6.9

⁽¹⁾ Calculated based on the average quotation of preferred shares on the last day of the period.

Note: The number of outstanding shares and the quotation of the share were adjusted to reflect the 10% bonus declared out on April 29, 2016.

RECONCILIATION OF RECURRING NET INCOME

In order to allow the appropriate analysis of the financial statements for the period, we present the net income with exclusion of the following main non-recurring effects, net of the respective tax effects:

						R\$ million
	Parent of	ompany	Non-controlling interests		Consolidated	
	01/01 to 06/30/2016	01/01 to 06/30/2015	01/01 to 06/30/2016	01/01 to 06/30/2015	01/01 to 06/30/2016	01/01 to 06/30/2015
Net income	4,199	3,796	(19)	69	4,180	3,865
Inclusion/(Exclusion) of non-recurring effects	8	373	-	-	8	373
Itaúsa	-	142	-	-	-	142
Amortization of Goodwill	-	142	-	-	-	142
Effect of Adherence to the Program for the Payment of Federal Taxes	-	-	-	-	-	-
Arising from stockholding interest in Itaú Unibanco	5	234	-	-	5	234
Change in Treasury Shares	(17)	172	-	-	(17)	172
Amortization of Goodwill	-	14	-	-	-	14
Effect of Adherence to the Program for the Payment of Federal Taxes	(4)	(16)	-	-	(4)	(16)
Provision for Contingencies - Economic Plans	21	31	-	-	21	31
Provision for Contingencies - Tax and Social Security Lawsuits	2	17	-	-	2	17
Impairment	3	16	-	-	3	16
Arising from stockholding interest in other Itaúsa group companies	3	(3)	-	-	3	(3)
Elekeiroz	3	(3)	-	-	3	(3)
Recurring net income	4,207	4,169	(19)	69	4,188	4,238

⁽²⁾ Calculated based on the average quotation of preferred shares on the last day of the period (quotation of average PN multiplied by the number of outstanding shares at the end of the period).

MAIN INDICATORS OF ITAUSA CONGLOMERATE COMPANIES

R\$ million

		- 				
	January to	Financial Services Industrial Area Area		Industrial Area		
	June	Itaú Unibanco Holding	Duratex	Elekeiroz	Itautec	ITAÚSA ⁽¹⁾
Total assets	2016	1,316,342	9,374	704	134	56,738
Total assets	2015	1,133,898	8,860	699	240	50,816
Operating revenues (2)	2016	103,338	1,914	392	5	6,676
Operating revenues ·	2015	88,345	1,967	407	18	6,440
Net income	2016	11,710	(29)	(28)	(14)	4,180
Thet income	2015	11,518	107	(12)	(21)	3,865
Stockholders' equity	2016	117,583	4,560	427	57	49,584
Clockholders equity	2015	103,959	4,687	453	88	44,635
Annualized return on average	2016	20.7%	-1.3%	-12.7%	-42.8%	17.2%
equity (%) (3)	2015	23.0%	4.6%	-5.4%	-43.0%	17.8%
Internal fund generation (4)	2016	63,704	365	(18)	(8)	212
internal fund generation ·	2015	26,054	490	5	(16)	405

⁽¹⁾ Itaúsa Consolidated includes: the consolidation of 100% of the subsidiaries and is net of consolidation elimination and unrealized results of intercompany transactions.

- Itaú Unibanco Holding: Interest and similar income, dividend income, net gain (loss) from investment securities and derivatives, banking service fees, income from insurance, private pension and capitalization operations before claim and selling expenses and other income.
- Duratex, Itautec and Elekeiroz: Sales of products and services.
- Itaúsa Conglomerate: Sales of products and services and share income of associates and joint ventures.
- (3) Represents the ratio of net income for the period and the average equity ((jun + mar + dec'15) / 3).
- (4) Refers to funds arising from operations as reported by the statement of cash flows.

Note: Net Income, Stockholders' equity and ROE of Itaú Unibanco correspond to results attributable to controlling stockholders.

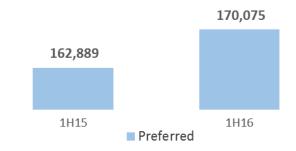
As from the second quarter of 2016, Itaú CorpBanca was consolidated in Itaú Unibanco financial statements.

4) CAPITAL MARKETS

Traded on the São Paulo Stock Exchange (BM&FBOVESPA), Itaúsa's preferred shares (ticker ITSA4) closed the first half of 2016 quoted at R\$7.59, a 6.3% decrease from the end of the first half of 2015, whereas the main index of that stock exchange, Ibovespa, posted a 2.9% devaluation.

The daily average financial volume of the preferred shares traded in the first half of 2016 was R\$170.1 million, as compared to R\$162.9 million in the same period of the previous year, with a total of 3,838 thousand traded in the first six months of 2016 (3,329 thousand from January to June 2015)

Daily average financial volume traded - (R\$ thousand)



Itaúsa Discount

Discount is one of the indicators most frequently used by analysts, stockholders, and investors in capital markets to assess investments in Itaúsa, and it refers to the difference between the market value ascertained for Itaúsa and the theoretical market value obtained through the "sum of the parts" that

The amounts for Itaú Unibanco that were not consolidated and are now being accounted for under the equity method.

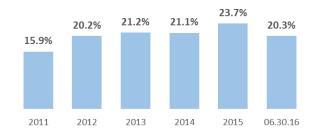
⁽²⁾ Operating revenue by area of operations was obtained as follows:

compose it. The Investor Relations Area monthly discloses information about the discount on the Company's website. To receive this information, please register on: www.itausa.com.br.

At June 30, 2016, Itaúsa's shares were traded at a 20.3% discount in relation to the market value of the sum of its interests in companies, as compared to 16.8% at the end of June 2015.

At the end of the period, market capitalization, based on the price of the most liquid shares (ITSA4), was R\$56,023 million, a 6.9% fall from the previous year, whereas the total market value of the sum of interests in subsidiary companies reached R\$70,260 million.

History of Itaúsa Discount



On June 30, 2016, the number of individual shareholders in Itaúsa was 42,199.

5) ITAÚSA'S SUBSIDIARY COMPANIES



Itaú Unibanco

Itaú CorpBanca - In January 2014, through its subsidiary Banco Itaú Chile, Itaú Unibanco entered into a Transaction Agreement with CorpBanca* and its controlling stockholders. As set forth in the amendment to the Transaction Agreement, entered into on June 2, 2015, the parties consummated the transaction on April 1, 2016, when they showed full conditions for the corporate reorganization. As from the second quarter of 2016, Itaú CorpBanca started being consolidated in the financial statements of Itaú Unibanco, since it is the controlling stockholder, with a 33.58% interest in the capital stock of the new bank. This agreement represents an important step in Itaú Unibanco's internationalization process. As a result of the merger, Itaú Unibanco went from the seventh to the fourth position in the ranking of the largest banks in Chile.

Its quarterly and monthly financial information is disclosed on the Itaú CorpBanca's Investor Relations (www.itau.cl > Investor Relations), the latter by the eighth business day of the subsequent month.

*CorpBanca is a commercial bank headquartered in Chile that also operates in Colombia and Panama, focused on individuals and middle-market companies. In 2015, in accordance with the Chilean Superintendence of Banks, it was one of the largest private banks in Chile in terms of total volume of its loan portfolio, with a market share of 7.1%.

Digital Bank – Offering innovative products and services to meet the clients' new needs is part of Itaú Unibanco's strategy to become an increasingly more digital bank. Digital branches were created to serve

customers who hardly attend the branches and make virtually all of their transactions in remote channels. On 06/30/2016, Itaú Unibanco had 115 exclusively digital branches, with growth of 105% over the same period last year.

In April 2016, the National Monetary Council (CMN) approved the opening and closing of account via Internet. This procedure provides for more convenient, safe and efficient operations for the opening and closing of clients' accounts.

Itaú Unibanco was awarded two significant acknowledgments: the Cannes Lions, in the Mobile and Digital categories, and the Facebook Awards, in which it was the single Latin America company to win in the "Best Use of Facebook Platforms" category.

In partnership with Facebook, Itaú Unibanco launched the so-called "Books in the Timeline" platform. With this project, designed to increase the scale and experience of the "Reading for a Child" initiative, it made available a series of children's books written by great authors exclusively for the mobile platform.

Cancellation of Treasury shares – As approved at the Extraordinary Stockholders' Meeting of April 27, and approved by the Central Bank of Brazil on June 7, 2016, Itaú Unibanco cancelled 100 million preferred book-entry shares, of its own issue and held in treasury, without changing its capital stock.

In June 2016, the balance of treasury shares was 54.2 million preferred shares, equivalent to 1.9% of outstanding shares of the same class (free float)^(a).

(a) For more information on volumes traded and prices adopted in these trading activities, please access www.itau.com.br/investor-relations > Corporate Governance > Trading of Own Shares.

IFRS

The amounts commented on below, when related to the accounting information, were determined according to the International Financial Reporting Standards (IFRS).

Results

In the first half of 2016, Itaú Unibanco's recurring net income was R\$11.8 billion, which represented a 0.7% growth from the first half of 2015, and annualized return on equity was 20.8%. Achieved during a

particularly challenging economic period, this result was mostly driven by the ongoing strategy focused on lower risk credit lines, and insurance revenue and services, while concurrently keeping a tight cost control.

Assets

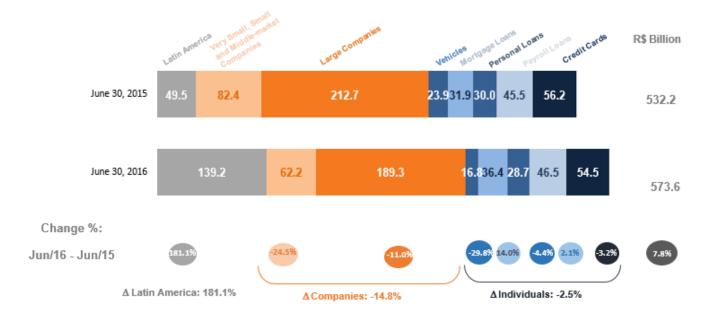
Total consolidated assets reached R\$1.3 trillion at the end of June 2016, a 9.4% increase from the same period of the previous year.

The diversification of Itaú Unibanco's business is reflected in the changing composition of our loan portfolio in the last few years, focusing on origination in lower risk products with increased guarantees.

Loan Portfolio

At June 30, 2016 the balance of the loan portfolio, including endorsements and sureties, reached R\$573.6 billion, a 7.8% increase compared to June 30, 2015, mainly due to the effect of the consolidation of Itaú CorpBanca in the Itaú Unibanco's financial statements as from the second quarter of 2016.

At June 30, 2016 and 2015, the breakdown of the portfolio, including endorsements and sureties, is as follows:



Funding

Free, raised and managed own assets amounted to R\$2.0 trillion at June 30, 2016, up 14.5% from the same period of the previous year. If we included the pro forma effects of Itaú CorpBanca at June 30, 2015, this increase would have been 9.0%.

Compared to June 2015, demand deposits added to savings deposits posted a 0.7% reduction as compared to the previous year. The loan portfolio to funding ratio reached 89.0% at June 30, 2016.

Default

Itaú Unibanco's strategy for mitigating risk in credit granting, started in 2011, influenced the default, mainly due to the change to a more conservative profile for its portfolio. As a result of the economic scenario:

- total default rate (transactions overdue for over 90 days), reached 3.6% at June 30, 2016, posting an increase of 30 basis points as compared to June 30, 2015.
- in the individuals portfolio, this rate reached 5.1% at the end of June 2016, an increase of 50 basis points from the same period of the previous year; and
- in the companies portfolio, the default rate reached 2.3% at the end of June 2016, an increase of 10 basis points from the same period of the previous year.



In the first half of 2016, investments totaled R\$255.0 million, including R\$66.6 million in connection with Tablemac delisting process. In the industrial operation, Duratex continues with its sustainability investments only, projected at R\$220.0 million in the year. Regarding forest planting and maintenance, the amount of R\$90.6 million were expensed in the first half of 2016, which met Duratex' expectations.

Results

In the first half of 2016, net revenue totaled R\$1,914.0 million, down 2.7% compared to the same period of the previous year. In the second quarter of 2016 (2Q16), the Company recorded net income of

R\$1,012.6 million, up 12.3% compared to the first quarter of 2016 (1Q16).

In this six-month period, Duratex's adjusted recurring EBITDA totaled R\$277.9 million, equivalent to a drop of 34.5% from the same period of 2015. However, in the second quarter of 2016, adjusted recurring EBITDA was R\$171.7 million, a 61.5% increase from the first quarter of 2016.

In the six-month period of 2016, Duratex recorded a net loss of R\$28.8 million, compared to a net income of R\$106.9 million in the first half of 2015. In the second quarter, it recorded a net income of R\$0.7 million (net loss of R\$29.6 million in the first quarter of 2016).

At June 30, 2016, the Company's net debt was R\$2,073.6 million, equivalent to 3 times the adjusted recurring EBITDA for the last 12 months and to 45.5% of stockholders' equity at the end of the first half of 2016.

The **Wood Division** posted a drop in volume of 4.6% in the first six months of 2016 from the same period of 2015. In the second quarter, it recorded a 2.0% increase from the previous guarter. Price rises at the end of the first quarter of 2016 reflect the 7.5% increase in the unit net revenue in the second quarter of 2016 compared to the previous quarter, which, added to the drop in the cash cost, leads to an EBITDA margin of 18.5% in the second quarter of 2016, from 11.6% in the previous quarter. In the first half of 2016, net revenue was R\$1,275.8 million, a drop of 1.4% compared to the first half of 2015, and the margin was 15.2%. Since March, Duratex is a witness to a stabilization in demand of wood panels, which, added to the adjustment to the sector capacity early in the year, has provided for the possibility of price rises.

The **Deca Division** consolidated sales of 12.0 million items in the first six-months of 2016, and outstanding was the significant growth in sales of the electric shower business in the second quarter. The sales volume accounts for a drop of 5.9% compared to the first half of 2015 (6.6 million items in the second quarter of 2016, 21.3% higher than the previous quarter). In the first half of 2016, net revenue was R\$638.2 million, a 5.0% drop from the same period of the previous year (R\$345.3 million in the second quarter of 2016 from R\$292.9 million in the first quarter of 2016, a 17.9% increase). The adjusted recurring EBITDA margin in the six-month period was 13.1% (19.0% in the first half of 2015 and 13.9% in the second quarter of 2016, up 20.0% from the first quarter of 2016).

Once again, Deca Division outperformed the Abramat index, which measures the change in the revenues of the civil construction material sector. The positive factors were the recovery of margin, which resulted in an improved EBITDA margin in the second quarter of 2016, and the excellent performance of the electric showers business. Noteworthy is the fact that Deca is in line with the efforts made by Duratex to recover its margin and it continues to endeavor to increase the sales volumes of its mix of products. Additionally, the Company's internal agenda, and the projects to reduce costs and improve service levels, will proceed in the coming periods, aimed at improving the business performance and ensure the continuity of operations.

Elekeiroz

In the first half of 2016, investments reached R\$21.3 million, mostly intended for maintenance of operations and acquisition of interest in Nexoleum Bioderivados.

In May 2016, Elekeiroz acquired 50% of Nexoleum Bioderivados S.A., a joint venture that will exploit the market of plasticizers with a renewable base, by producing and offering bio-based products from vegetable oils in Brazil and major regions, such as the United States and Europe. This investment amounted to R\$13.9 million.

Results

In the first half of 2016, shipped volume was up 14% from the same period of 2015, and inorganic products, accounting for 55% of such shipment, increased 36%, whereas organic products experienced a drop of 5% (in the second quarter of 2015, the sulfuric acid plant went through a 45-day maintenance shut-off).

In the six-month period, total net revenue reached R\$391.9 million, down 4% compared to the first half of 2015. Domestic sales decreased 2% and exports, 20%, respectively.

In the six-month period, gross profit was R\$16.6 million, down 19% from that of the first half of 2015.

Non-recurring events: in the second quarter, with the acquisition of 50% of Nexoleum's assets, Elekeiroz recorded a gain in the amount of R\$4.3 million, due to this beneficial purchase; in the first quarter, the Company provided for costs related to the temporary decommissioning of the phtalic and plasticizers lines of the Camaçari Complex, thus adversely impacting results by R\$8.2 million. In 2015, the provisions for

civil contingencies were reversed, which contributed to the improved results by R\$3.4 million.

EBITDA for the six-month period was negative R\$8.4 million (positive R\$4.5 million in the first half of 2015). Recurring EBITDA totaled negative R\$4.6 million in the six-month period.

In the first half of 2016, Elekeiroz recorded a net loss of R\$28.0 million (loss of R\$12.4 million in the first half of 2015), whereas the recurring net loss was R\$25.5 million.

At the end of June, net debt totaled R\$158.2 million, equivalent to 37% of stockholders' equity.

Itautec

<u>Dissident Stockholders:</u> at the Annual Stockholders' Meeting of January 14, 2014, stockholders approved the change in Itautec's corporate purpose, in view of its strategic repositioning in the IT market, as disclosed to the market in the Material Fact of May 15, 2013. Stockholders who disagreed with this change were reimbursed for their shares on February 25, 2014 for the amount of R\$18.76 per share, determined based on the book value of the interim financial statements of September 30, 2013.

As from the publication in the Federal Official Gazette on March 15, 2016 of the Deed of Undertaking entered into with CVM, Itautec: (i) on April 11, 2016, made a complementary payment of R\$27.83 per share (difference related to the total reimbursement amount of R\$46.59, calculated based on the book value of the financial statements of December 31, 2012), totaling R\$12.6 million (recorded in the Stockholders' Equity in 2015), to stockholders who held 451,759 shares of Itautec and stated their dissent in the period from January 15 to February 13, 2014 and who received, at that time, R\$18.76 per share; (ii) on May 16, 2016, it acquired 127,181 shares at R\$46.59 per share, totaling R\$5.9 million (recorded in the Stockholders' Equity in the second quarter of 2016), from stockholders who had the right to dissent but continued to hold their shares uninterruptedly since the disclosure of the Material Fact of May 15, 2013, and who exercised the right to withdrawal in the additional 30-day granted period (from April 2 to May 2, 2016); and (iii) it paid to stockholders, who had the right to dissent (holders of shares uninterruptedly from May 15, 2013 to February 13, 2014) and that sold their shares on the stock exchange after February 13,2014, the amount of R\$27.83 per share or the difference between the sale value on the stock exchange and the reimbursement value of R\$46.59 per share, whichever was lower, thus reaching, in the second quarter of 2016, the amount of R\$63 thousand.

Results

In the first half of 2016, consolidated net revenue from sales and services was R\$4.8 million.

Gross result for the period was negative by R\$0.3 million.

In the period from January to June 2016, EBITDA was negative by R\$20.1 million.

Operating expenses for the first half of 2016 reached R\$9.0 million.

Net revenue for the six-month period was a loss of R\$14.2 million.

At the end of June 2016, the balance of cash and deposits on demand was R\$13.0 million, and the gross financial debt was R\$26.8 million, and as a result, the Company's net debt was R\$13.8 million.

6) PEOPLE MANAGEMENT

Itaúsa Conglomerate had the support of approximately 109 thousand people at the end of June 2016, including approximately 15 thousand employees in foreign units, of which 9.9 thousand are from Itaú CorpBanca, and 46 people dedicated to Itaúsa's specific activities.

The fixed compensation plus charges and benefits of the Conglomerate's employees totaled R\$7.2 billion from January to June 2016.

7) INDEPENDENT AUDITORS - CVM INSTRUCTION No. 381

Procedures adopted by the Company

During the period from January to June 2016, BDO and its related parties did not provide non-audit related services in excess of 5% of total external audit fees.

Additionally, we decided to apply the provisions of this Instruction to engage non-audit related services by PwC. In the period from January to June 2016, the following services were provided:

- January 6 Human Capital Benchmarking services for 2016;
- January 22 tax advisory and transfer pricing procedures;
- February 15, March 7, March 23, May 23 and May 16 acquisition of training, technical materials and survey;
- March 31 review of fiscal bookkeeping.

The policy adopted by Itaúsa, its subsidiaries and parent company, to engage non-audit related services from our independent auditors is based on the applicable regulations and internationally accepted principles that preserve the auditor's independence. These principles include the following: (a) an auditor cannot audit his or her own work, (b) an auditor cannot function in the role of management in companies where he or she provides external audit services; and (c) an auditor cannot promote the interests of his or her client.

Independent Auditors' Justification - PwC

The provision of the above described non-audit related professional services do not affect the independence or the objectivity of the external audit of Itaúsa and its subsidiaries. The policy adopted for providing non-audit related services to Itaúsa is based on principles that preserve the independence of Independent Auditors, all of which were considered in the provision of the referred services.

8) ACKNOWLEDGEMENTS

We thank stockholders and clients for their trust, which we always try to pay back by obtaining results differentiated from those of the market, and making available quality products and services, and our employees for their talent, which has enabled the sustainable growth of business.

ITAÚSA - INVESTIMENTOS ITAÚ S.A.

BOARD OF DIRECTORS

Chairman

ALFREDO EGYDIO ARRUDA VILLELA FILHO

Vice-Chairman

ALFREDO EGYDIO SETUBAL

Members

HENRI PENCHAS LICIO DA COSTA RAIMUNDO PAULO SETUBAL RODOLFO VILLELA MARINO

Alternative members

LUIZA DAMÁSIO RIBEIRO DO ROSÁRIO RICARDO EGYDIO SETUBAL RICARDO VILLELA MARINO

FISCAL COUNCIL

President

TEREZA CRISTINA GROSSI TOGNI

Members

ALEXANDRE BARENCO RIBEIRO FLAVIO CÉSAR MAIA LUZ JOSÉ MARIA RABELO PAULO RICARDO MORAES AMARAL

Alternative members

JOSÉ ROBERTO BRANT DE CARVALHO
PAULO ROBERTO BORGES GOMES DA SILVA
FELÍCIO CINTRA DO PRADO JÚNIOR
ISAAC BERENSZTEJN
JOÃO COSTA

EXECUTIVE BOARD

Chief Executive Officer

ALFREDO EGYDIO SETUBAL (*)

Executive Vice-Presidents

ROBERTO EGYDIO SETUBAL RODOLFO VILLELA MARINO

(*) Investor Relations Officer

Accountant

RICARDO JORGE PORTO DE SOUSA CRC 1SP - 185.916/O-8

ITAÚ UNIBANCO HOLDING S.A.

BOARD OF DIRECTORS

Chairman

PEDRO MOREIRA SALLES

Vice-Chairmen

ALFREDO EGYDIO ARRUDA VILLELA FILHO ROBERTO EGYDIO SETUBAL

Members

ALFREDO EGYDIO SETUBAL
CANDIDO BOTELHO BRACHER
DEMOSTHENES MADUREIRA DE PINHO NETO
FÁBIO COLLETTI BARBOSA
GUSTAVO JORGE LABOISSIÈRE LOYOLA
JOSÉ GALLÓ
NILDEMAR SECCHES
PEDRO LUIZ BODIN DE MORAES
RICARDO VILLELA MARINO

AUDIT COMMITTEE

President

GERALDO TRAVAGLIA FILHO

Members

ANTÔNIO FRANCISCO DE LIMA NETO DIEGO FRESCO GUTIERREZ MARIA HELENA DOS SANTOS FERNANDES DE SANTANA SERGIO DARCY DA SILVA ALVES

FISCAL COUNCIL

Members

ALKIMAR RIBEIRO MOURA CARLOS ROBERTO DE ALBUQUERQUE SÁ JOSÉ CARUSO CRUZ HENRIQUES

EXECUTIVE BOARD

Chief Executive Officer

ROBERTO EGYDIO SETUBAL

Chief Executive Officer

CANDIDO BOTELHO BRACHER MÁRCIO DE ANDRADE SCHETTINI MARCO AMBROGIO CRESPI BONOMI

Executive Vice-Presidents

CLAUDIA POLITANSKI EDUARDO MAZZILLI DE VASSIMON

Executive Directors

ALEXSANDRO BROEDEL LOPES FERNANDO BARÇANTE TOSTES MALTA LEILA CRISTIANE BARBOZA BRAGA DE MELO PAULO SERGIO MIRON

Directors

ADRIANO CABRAL VOLPINI
ÁLVARO FELIPE RIZZI RODRIGUES
ATILIO LUIZ MAGILA ALBIERO JUNIOR
EDUARDO HIROYUKI MIYAKI
EMERSON MACEDO BORTOLOTO
GILBERTO FRUSSA
JOSÉ VIRGILIO VITA NETO
MARCELO KOPEL (*)
MATIAS GRANATA
RODRIGO LUÍS ROSA COUTO
SERGIO MYCHKIS GOLDSTEIN
WAGNER BETTINI SANCHES

(*) Investor Relations Officer

DURATEX S.A.

BOARD OF DIRECTORS

Chairman

SALO DAVI SEIBEL

Vice-Chairmen

ALFREDO EGYDIO ARRUDA VILLELA FILHO RICARDO EGYDIO SETUBAL

Members

ALFREDO EGYDIO SETUBAL FRANCISCO AMAURI OLSEN HELIO SEIBEL JULIANA ROZENBAUM MUNEMORI RAUL CALFAT RODOLFO VILLELA MARINO

Alternative members

ANDREA LASERNA SEIBEL OLAVO EGYDIO SETUBAL JÚNIOR RICARDO VILLELA MARINO

EXECUTIVE BOARD

Chief Executive Officer and Vice-Chairman of the Wood business unit

ANTONIO JOAQUIM DE OLIVEIRA

Vice-Chairman of the DECA business unit

RAUL PENTEADO DE OLIVEIRA NETO

Directors

ALEXANDRE COELHO NETO DO NASCIMENTO BRUNO BASILE ANTONACCIO FLAVIO MARASSI DONATELLI (*) JOSÉ RICARDO PARAÍSO FERRAZ MARCO ANTONIO MILLEO MARIA JULIETA PINTO RODRIGUES NOGUEIRA NELSON RICARDO TEIXEIRA PAULO CESAR MARÓSTICA

(*) Investor Relations Officer

ITAUTEC S.A. - GRUPO ITAUTEC

BOARD OF DIRECTORS

Chairman

RICARDO EGYDIO SETUBAL

Vice-Chairman

ALFREDO EGYDIO ARRUDA VILLELA FILHO

Members

HENRI PENCHAS OLAVO EGYDIO SETUBAL JÚNIOR RODOLFO VILLELA MARINO

Alternative members

ALFREDO EGYDIO SETUBAL RICARDO VILLELA MARINO

EXECUTIVE BOARD

Chief Executive Officer
JOÃO JACÓ HAZARABEDIAN

Directors

RENATA MARTINS GOMES RODOLFO LATINI NETO (*)

(*) Investor Relations Officer

ELEKEIROZ S.A.

BOARD OF DIRECTORS

Chairman

RODOLFO VILLELA MARINO

Vice-Chairman

OLAVO EGYDIO SETUBAL JÚNIOR

Members

CESAR SUAKI DOS SANTOS HENRI PENCHAS RICARDO EGYDIO SETUBAL

Alternative members

ALFREDO EGYDIO SETUBAL RICARDO VILLELA MARINO

EXECUTIVE BOARD

Chief Executive Officer

MARCOS ANTONIO DE MARCHI (*)

Directors

ELDER ANTONIO MARTINI RICARDO CRAVEIRO MASSARI

(*) Investor Relations Officer

ITAÚSA - INVESTIMENTOS ITAÚ S.A Consolidated Balance Sheet

(In millions of reais)

ASSETS	NOTE	06/30/2016	12/31/2015
Cash and cash equivalents	3	2,356	2,174
Financial assets held for trading	4	295	282
Trade accounts receivable	5	955	996
Other financial assets	6a	1,054	1,176
Inventory	7	951	968
Investments in associates and joint ventures	8 Ila	43,111	41,216
Fixed assets, net	9	4,021	4,146
Intangible assets, net	10	1,013	1,024
Biological assets	11	1,508	1,442
Tax assets		1,335	1,322
Income tax and social contribution - current		361	388
Income tax and social contribution - deferred	12b	893	816
Other		81	118
Other non-financial assets	6a	52	13
Held-for-sale assets	28	58	41
Investment property	29	29	30
TOTAL ASSETS		56,738	54,830

The accompanying notes are an integral part of these financial statements.

LIABILITIES AND STOCKHOLDERS' EQUITY	NOTE	06/30/2016	12/31/2015
Liabilities			
Dividends and interest on capital		1,139	1,568
Loans and financing	13	3,514	2,961
Debentures	14	139	137
Provision	15	842	743
Tax liabilities		730	789
Income tax and social contribution - current		140	29
Income tax and social contribution - deferred	12b	503	611
Other		87	149
Other liabilities	6b	790	761
Total Liabilities		7,154	6,959
Stockholders' Equity	_		
Capital	16a	36,405	32,325
Treasury shares		-	(33)
Reserves	16c	11,386	13,341
Carrying value adjustments		(1,170)	(786)
Total Stockholders' Equity Attributable to Owners of the Parent Company		46,621	44,847
Non-controlling interests		2,963	3,024
Total Stockholders' Equity		49,584	47,871
TOTAL LIABILITIES AND STOCKHOLDERS' EQUITY		56,738	54,830

The accompanying notes are an integral part of these financial statements.

ITAÚSA - INVESTIMENTOS ITAÚ S.A

Consolidated Statement of Income

(In millions of reais, except per share information)

	NOTE	04/01 to 06/30/2016	01/01 to 06/30/2016	04/01 to 06/30/2015	01/01 to 06/30/2015
Sales of products and services	18	1,201	2,310	1,170	2,390
Cost of products and services	19	(919)	(1,819)	(900)	(1,816)
Sales expenses	19	(166)	(309)	(154)	(307)
General and administrative expenses	19	(64)	(146)	(63)	(133)
Other (losses)/gains, net	20	(6)	(23)	1	11
Tax expenses		(39)	(163)	(38)	(180)
Financial result	21	(54)	(92)	(32)	(56)
Share of income of associates and joint ventures	8 Ila	2,229	4,366	2,035	4,050
Income before income tax and social contribution		2,182	4,124	2,019	3,959
Current income tax and social contribution	12a	(47)	(127)	(22)	(37)
Deferred income tax and social contribution	12b	96	183	(106)	(57)
Net income		2,231	4,180	1,891	3,865
Net income attributable to owners of the parent company		2,231	4,199	1,866	3,796
Net income attributable to non-controlling interests		-	(19)	25	69
Earnings per share - basic and diluted	22				
Common		0.30	0.57	0.25	0.51
Preferred		0.30	0.57	0.25	0.51
Weighted average number of shares outstanding – basic and diluted					
Common		2,854,931,054	2,854,931,054	2,856,643,681	2,847,155,948
Preferred		4,575,176,570	4,575,176,570	4,577,376,571	4,560,827,004

The accompanying notes are an integral part of these financial statements.

ITAÚSA - INVESTIMENTOS ITAÚ S.A Consolidated Statement of Comprehensive Income

(In millions of reais)

	04/01 to 06/30/2016	01/01 to 06/30/2016	04/01 to 06/30/2015	01/01 to 06/30/2015
Net income	2,231	4,180	1,891	3,865
Other comprehensive income	(98)	(384)	(35)	134
Amounts that will subsequently be reclassified to results	(100)	(383)	(37)	128
Interest in associates and jointly controlled entities, net of tax Available-for-sale financial assets; hedges and foreign exchange variations on investments	(88)	(366)	(39)	115
abroad	(88)	(366)	(39)	115
Interest in subsidiaries, net of tax	(12)	(17)	2	13
Available-for-sale financial assets and foreign exchange variations on investments abroad	(12)	(17)	2	13
Amounts that will not subsequently be reclassified to results	2	(1)	2	6
Interest in associates and jointly controlled entities, net of tax	2	(1)	2	6
Remeasurement of post-employment benefit obligations	2	(1)	2	6
Total comprehensive income	2,133	3,796	1,856	3,999
Comprehensive income attributable to owners of the parent-company	2,133	3,815	1,831	3,930
Comprehensive income attributable to non-controlling interests	-	(19)	25	69

The accompanying notes are an integral part of these financial statements.

ITAÚSA- INVESTIMENTOS ITAÚ S.A. Consolidated Statement of Cash Flow

(In millions of reais)

	Note	04/01 to 06/30/2016	01/01 to 06/30/2016	04/01 to 06/30/2015	01/01 to 06/30/2015
Adjusted net income		180	212	231	405
Net income		2,231	4,180	1,891	3,865
Adjustments to net income:		(2,051)	(3,968)	(1,660)	(3,460)
Interest, foreign exchange and monetary variations, net		129	228	123	205
Depreciation, amortization and depletion	9, 10, 11 and 29	144	284	172	324
Share of income in associates and joint ventures	8 Ila	(2,229)	(4,366)	(2,035)	(4,050)
Deferred income tax and social contribution		(96)	(183)	106	57
Change in fair value of biological assets	11 c	(40)	(76)	(32)	(77)
Allowance for loan losses	 5	4	10	9	6
Contingent liabilities	— 15 b	9	76	(2)	64
Other	_	28	59	(1)	11
Changes in assets and liabilities	_	106	180	2	232
Increase in financial assets	_	(135)	(13)	(476)	(14)
Decrease in trade accounts receivable	_	18	31	103	24
(Increase) decrease in inventory	_	3	17	(69)	(64)
(Increase) decrease in tax assets	_	(18)	170	31	(3)
Decrease in other assets	_	86	83	163	174
Increase (decrease) in tax liabilities	_	14	(50)	(34)	49
Increase (decrease) in other liabilities	_	138	(58)	284	66
Others		(43)	(137)	(12)	(76)
Payment of income tax and social contribution	_	(6)	(9)	(4)	(8)
Interest paid on loans and financing	_	(37)	(128)	(8)	(68)
Net cash from operating activities	_	243	255	221	561
Purchase of investments	_	-	(87)	(8)	(8)
Acquisition of fixed assets, intangibles and biological assets		(116)	(207)	(154)	(309)
Interest on capital and dividends received	_	99	1,881	91	1,712
Net cash from investment activities	_	(17)	1,587	(71)	1,395
Subscription of shares		20	20	- 1	3
Treasury shares	_	-	-	(8)	(13)
Interest on capital and dividends paid	_	(104)	(2,161)	(92)	(1,800)
Borrowing and financing	_	712	859	19	141
Payment of borrowing and financing	_	(237)	(345)	(114)	(233)
Payment of debentures	_	-	(8)	-	(7)
Payment to the dissenting shareholders	_	(18)	(18)	-	- '
Net cash used in financing activities		373	(1,653)	(195)	(1,909)
Net increase (decrease) in cash and cash equivalents		599	189	(45)	47
Cash and cash equivalents at the beginning of the period	3	1,761	2,174	1,991	1,897
Effects of changes in exchange rates on cash and cash equivalents		(4)	(7)	(1)	1
Cash and cash equivalents at the end of the period	3	2,356	2,356	1,945	1,945
The accompanying notes are an integral part of those financial statements		·	•	•	•

The accompanying notes are an integral part of these financial statements.

ITAÚSA - INVESTIMENTOS ITAÚ S.A. Consolidated Statement of Value Added

(In millions of reais)

	04/01 to 06/30/2016	%	01/01 to 06/30/2016	%	04/01 to 06/30/2015	%	01/01 to 06/30/2015	%
Income	1,511		2,907		1,487		3,044	
Sales of products and services	1,509		2,899		1,479		3,030	
Allowance for doubtful accounts	(4)		(10)		(3)		(6)	
Other revenue	6		18		11		20	
Inputs purchased from third parties	(963)		(1,899)		(919)		(1,896)	
Cost of products and services	(777)		(1,544)		(759)		(1,568)	
Materials, energy and third-party services	(177)		(343)		(157)		(321)	
Other	(9)		(12)		(3)		(7)	
Gross value added	548		1,008		568		1,148	
Depreciation, amortization and depletion	(144)		(284)		(172)		(324)	
Net value added produced by the company	404		724		396		824	
value added received from transfer	2,342		4,573		2,150		4,276	
Share of income in associates and joint ventures	2,229		4,366		2,035		4,050	
Financial income	102		196		109		220	
Other revenue	11		11		6		6	
Total value added to be distributed	2,746		5,297		2,546		5,100	
Distribution of value added	2,746	100.00%	5,297	100.00%	2,546	100.00%	5,100	100.00%
Personnel	207	7.54%	408	7.70%	216	8.48%	406	7.96%
Compensation	167		328		174		327	
Benefits	29		58		29		56	
FGTS – Government severance pay fund	11		22		13		23	
Taxes, fees and contributions	162	5.90%	438	8.27%	317	12.45%	590	11.57%
Federal	94		308		270		482	
State	67		123		47		104	
Municipal	1		7		-		4	
Return on third parties' assets - Interest	146	5.32%	271	5.12%	122	4.79%	239	4.69%
Return on own assets	2,231	81.24%	4,180	78.91%	1,891	74.28%	3,865	75.78%
Dividends and interest on capital paid/provided for	602		1,134		502		1,025	
Retained earnings for the period	1,629		3,065		1,364		2,771	
Non-controlling interests in retained earnings	-		(19)		25		69	

The accompanying notes are an integral part of these financial statements.

ITAÚSA - INVESTIMENTOS ITAÚ S.A. Individual Balance Sheet

(In millions of reais)

ASSETS	NOTE	06/30/2016	12/31/2015
Cash and cash equivalents		643	802
Financial assets held for trading		295	282
Other financial assets		759	932
Dividends and interest on capital		727	888
Escrow deposits as guarantees of contingencies		32	44
Investments in subsidiaries, associates and joint ventures	8 lc	45,494	43,641
Fixed assets, net		86	85
Intangible assets, net		460	460
Tax assets		845	804
Income tax and social contribution - current		261	316
Income tax and social contribution - deferred		582	486
Other		2	2
Other assets		5	5
TOTAL ASSETS		48,587	47,011

The accompanying notes are an integral part of these financial statements.

LIABILITIES AND STOCKHOLDERS' EQUITY	NOTE	06/30/2016	12/31/2015
Liabilities			
Dividends and interest on capital		1,139	1,444
Provision		680	595
Tax liabilities		145	117
Income tax and social contribution - deferred		5	6
Other		140	111
Other liabilities		2	8
Total Liabilities		1,966	2,164
Charles aldows? Farrier			
Stockholders' Equity Capital	 16a	36,405	32,325
Treasury shares	10a	-	(33)
Reserves	16c	11,386	13,341
Carrying value adjustments		(1,170)	(786)
Total Stockholders' Equity		46,621	44,847
TOTAL LIABILITIES AND STOCKHOLDERS' EQUITY		48,587	47,011

The accompanying notes are an integral part of these financial statements.

ITAÚSA - INVESTIMENTOS ITAÚ S.A.

Individual Statement of Income

(In millions of reals, except per share information)

	NOTE	04/01 to 06/30/2016	01/01 to 06/30/2016	04/01 to 06/30/2015	01/01 to 06/30/2015
Financial results		17	36	26	50
Other operating income		3	7	3	6
General and administrative expenses		(9)	(20)	(8)	(18)
Tax expenses		(37)	(161)	(38)	(180)
Share of income of subsidiaries, associates and joint ventures	8 I c	2,217	4,315	2,027	4,051
Income before income tax and social contribution		2,191	4,177	2,010	3,909
Current income tax and social contribution		(7)	(74)	(11)	(15)
Deferred income tax and social contribution		47	96	(133)	(98)
Net income		2,231	4,199	1,866	3,796
Earnings per share - basic and diluted	22				
Common		0.30	0.57	0.25	0.51
Preferred		0.30	0.57	0.25	0.51
Weighted average number of shares outstanding - basic and diluted					
Common		2,854,931,054	2,854,931,054	2,856,643,681	2,847,155,948
Preferred		4,575,176,570	4,575,176,570	4,577,376,571	4,560,827,004

The accompanying notes are an integral part of these financial statements.

ITAÚSA - INVESTIMENTOS ITAÚ S.A Individual Statement of Comprehensive Income

(In millions of reais)

	04/01 to 06/30/2016	01/01 to 06/30/2016	04/01 to 06/30/2015	01/01 to 06/30/2015
Net income	2,231	4,199	1,866	3,796
Other comprehensive income	(98)	(384)	(35)	134
Amounts that will subsequently be reclassified to results	(100)	(383)	(37)	128
Interest in associates and jointly controlled entities, net of tax	(88)	(366)	(39)	115
Available-for-sale financial assets; hedges and foreign exchange variations on investments abroad	(88)	(366)	(39)	115
Interest in subsidiaries, net of tax	(12)	(17)	2	13
Available-for-sale financial assets and foreign exchange variation on investments abroad	(12)	(17)	2	13
Amounts that will not be subsequently reclassified to results	2	(1)	2	6
Interests in associates and jointly controlled entities, net of tax	2	(1)	2	6
Remeasurement of post-employment benefit obligations	2	(1)	2	6
Total comprehensive income	2,133	3,815	1,831	3,930

The accompanying notes are an integral part of these financial statements.

ITAÚSA - INVESTIMENTOS ITAÚ S.A. Statement of Changes in Stockholders' Equity (Note 16)

(In millions of reais)

			Attribut	able to owners of t	the parent compa	ny			Total	
	Capital	Treasury shares	Appropriated reserves / Capital and revenue	Unappropriated reserves	Proposal for distribution of additional dividends	Retained earnings / (accumulated deficit)	Other comprehensive income	Total stockholders' equity – owners of the parent company	stockholders' equity – non- controlling interests	Total
Balance at 01/01/2015	27,025	(91)	7,249	4,969	559	-	(485)	39,226	3,013	42,239
Transactions with owners	5,300	82	(5,255)	-	(559)	(1,025)	-	(1,457)	(15)	(1,472)
Subscription of shares	300	-	-	-	-	-	-	300	-	300
Treasury shares	_	(14)	-	-	-	-	-	(14)	-	(14)
Cancellation of treasury stock	-	96	(96)	-	-	-	-	-	-	-
Increase in capital with reserves	5,000	-	(5,000)	-	-	-	-	-	-	-
Changes in non-controlling interests	-	-	-	-	-	-	-	-	(15)	(15)
Dividends and interest on capital		-	-	-	-	(1,025)	-	(1,025)	-	(1,025)
Dividend amount in addition to the minimum mandatory dividend for prior years		-	(159)	-	(559)	-	-	(718)	-	(718)
Transactions with subsidiaries and jointly controlled companies	-	-	(131)	-	-	-	-	(131)	-	(131)
Paid-in reserves		-	4,969	(4,969)	-	-	-	-	-	-
Total comprehensive income		-	-	-	-	3,796	134	3,930	69	3,999
Net income		-	-	-	-	3,796	-	3,796	69	3,865
Other comprehensive income	-	-	-	-	-	-	134	134	-	134
Appropriations:	_									
Legal reserve		-	190	-	-	(190)	-	-	-	-
Unappropriated-reserves	-	-	-	2,581	-	(2,581)	-	-	-	-
Balance at 06/30/2015	32,325	(9)	7,022	2,581	-	-	(351)	41,568	3,067	44,635
Change in the period	5,300	82	(227)	(2,388)	(559)	-	134	2,342	54	2,396
Balance at 01/01/2016	32,325	(33)	7,233	5,390	718	-	(786)	44,847	3,024	47,871
Transactions with owners	4,080	33	(4,113)	-	(718)	(1,134)	-	(1,852)	(42)	(1,894)
Cancellation of treasury stock		33	(33)	-	-	-	-	-	-	-
Increase in capital with reserves	4,080	-	(4,080)	-	-	-	-	-	-	-
Change in non-controlling interests	-	-	-	-	-	-	-	-	(42)	(42)
Dividends and interest on capital	-	-	-	-	-	(1,134)	-	(1,134)	-	(1,134)
Dividend amount in addition to the minimum mandatory dividend for prior years	-	-	-	-	(718)	- 1	-	(718)	-	(718)
Transactions with subsidiaries and jointly controlled companies	-	-	(189)	-	-	-	-	(189)	-	(189)
Paid-in reserves	-	-	5,390	(5,390)	-	-	-	- 1	-	- 1
Total comprehensive income	-	-	-	- '	-	4,199	(384)	3,815	(19)	3,796
Net income	_	-	-	-	-	4,199	- ′	4,199	(19)	4,180
Other comprehensive income		-	-	_	-	-	(384)	(384)	- '	(384)
Appropriations:	_						(/	(/		, , ,
Legal reserve	_	-	210	-	-	(210)	-	-	-	-
Unappropriated-reserves		-	-	2,855	-	(2,855)	-	-	-	-
Balance at 06/30/2016	36,405	-	8,531	2,855	-	-	(1,170)	46,621	2,963	49,584
Change in the period	4.080	33	1,298	(2,535)	(718)	-	(384)	1,774	(61)	1,713

The accompanying notes are an integral part of these financial statements.

ITAÚSA - INVESTIMENTOS ITAÚ S.A. Individual Statement of Cash Flows

(In millions of reais)

	04/01 to 06/30/2016	01/01 to 06/30/2016	04/01 to 06/30/2015	01/01 to 06/30/2015
Adjusted net income	(19)	(126)	(14)	(75)
Net income	2,231	4,199	1,866	3,796
Adjustments to net income:	(2,250)	(4,325)	(1,880)	(3,871)
Share of income in subsidiaries, associates and joint ventures	(2,217)	(4,315)	(2,027)	(4,051)
Deferred income tax and social contribution	(47)	(96)	133	98
Contingent liabilities	2	60	1	62
Interest and monetary variations, net	12	25	12	19
Depreciation and amortization	_	1	1	1
Changes in assets and liabilities	22	146	44	280
Increase in financial assets	(9)	(12)	(11)	(14)
Decrease in other assets	(9)	232	6	205
Increase (decrease) in provision and other liabilities	40	(74)	49	89
Net cash from operating activities	3	20	30	205
Capital increase in subsidiary	(1)	(1)	-	-
Purchases of fixed assets	(2)	(4)	(1)	(2)
Interest on capital and dividends received	99	1,901	91	1,742
Net cash from investing activities	96	1,896	90	1,740
Subscription of shares	_	-	-	3
Purchases of treasury shares		-	(8)	(13)
Interest on capital and dividends paid	(101)	(2,075)	(92)	(1,730)
Net cash used in financing activities	(101)	(2,075)	(100)	(1,740)
Net increase (decrease) in cash and cash equivalents	(2)	(159)	20	205
Cash and cash equivalents at the beginning of the period	645	802	828	643
Cash and cash equivalents at the end of the period	643	643	848	848

The accompanying notes are an integral part of these financial statements.

ITAÚSA - INVESTIMENTOS ITAÚ S.A. Individual Statement of Value Added

(In millions of reais)

	04/01 to 06/30/2016	%	01/01 to 06/30/2016	%	04/01 to 06/30/2015	%	01/01 to 06/30/2015	%
Inputs purchased from third parties	(8)		(16)		(5)		(12)	
Third-party services	(3)		(8)		(3)		(6)	
Other	(5)		(8)		(2)		(6)	
Agreement for apportionment of shared costs	(2)		(3)		(1)		(2)	
Other	(3)		(5)		(1)		(4)	
Gross value added	(8)		(16)		(5)		(12)	
Depreciation and amortization	-		(1)		(1)		(1)	
Net added value produced by the company	(8)		(17)		(6)		(13)	
Added value received through transfers	2,256		4,398		2,068		4,129	
Share of income in subsidiaries, associates and joint ventures	2,217		4,315		2,027		4,051	
Financial income	36		76		38		72	
Other income	3		7		3		6	
Total value added to be distributed	2,248	100.00%	4,381	100.00%	2,062	100.01%	4,116	100.00%
Distribution of value added	2,248		4,381		2,062		4,116	
Personnel - compensation	1	0.04%	3	0.07%	2	0.10%	5	0.12%
Taxes, fees and contributions - federal	(3)	-0.13%	139	3.17%	182	8.83%	293	7.12%
Return on third parties' assets - interest	19	0.85%	40	0.91%	12	0.58%	22	0.53%
Return on own assets	2,231	99.24%	4,199	95.85%	1,866	90.50%	3,796	92.23%
Dividends and interest on capital	602		1,134		502		1,025	
Retained earnings for the period	1,629		3,065		1,364		2,771	

The accompanying notes are an integral part of these financial statements.

ITAÚSA – INVESTIMENTOS ITAÚ S.A Notes to the Consolidated Financial Statements at June 30, 2016

(In millions of Reais)

NOTE 1 – OVERVIEW

Itaúsa – Investimentos Itaú S.A. ("ITAÚSA") is a publicly held company, organized and existing under the laws of Brazil, and is located at Praça Alfredo Egydio de Souza Aranha, No. 100, Jabaquara, Torre Olavo Setubal, in the city of São Paulo, Brazil.

ITAÚSA has as its main objective supporting the companies in which it holds equity interests, through studies, analyses and suggestions regarding operating policy; projects for the expansion of the companies mentioned; obtaining resources to meet the related additional needs for risk capital through the subscription or acquisition of securities issued, to strengthen their position in the capital market and carry out related activities or subsidiaries of interest to the companies mentioned, except for those restricted to financial institutions.

Through its controlled and jointly-controlled companies, ITAÚSA operates in the following markets: financial services (Itaú Unibanco Holding); wood panels, bathroom porcelains, metals and electronic showers (Duratex); information technology (Itautec); and chemical products (Elekeiroz) – as shown in Note 25 "Segment Information".

ITAÚSA is a holding company controlled by the Egydio de Souza Aranha family which holds 61.44% of the common shares and 16.93% of the preferred shares, making 34.03% of the total.

These interim individual and consolidated financial statements were approved by the ITAÚSA Board of Directors on August 8, 2016.

NOTE 2 – ACCOUNTING POLICIES

The significant accounting policies applied in the preparation of these individual and consolidated financial statements are set out below.

2.1 BASIS OF PREPARATION

Consolidated financial statements

The consolidated financial statements of Itaúsa and its subsidiaries (ITAÚSA CONSOLIDATED) were prepared and are being presented in accordance with the accounting practices adopted in Brazil, including the pronouncements issued by the Accounting Pronouncements Committee ("CPC"), as well as the International Financial Reporting Standards ("IFRS") issued by the International Accounting Standards Board ("IASB"), and contain all the information relevant to the financial statements, which is consistent with that used by board in its management.

Individual financial statements

The individual financial statements of the parent were prepared in accordance with the Brazilian accounting practices issued by the CPC and are published together with the consolidated financial statements.

The preparation of financial statements requires the Company's management ("Management") to use certain critical accounting estimates and to exercise judgment in the process of applying the accounting policies of ITAÚSA and its subsidiaries. The areas that require a higher degree of judgment and have greater complexity, as well as those in which assumptions and estimates are significant to the consolidated financial statements, are disclosed in Note 2.3.

The presentation of the individual and consolidated statements of value added is required by Brazilian corporate legislation and the accounting practices adopted in Brazil applicable to publicly held companies, while IFRS does not require the presentation of such statements. As a consequence, under IFRS, the statement of value added is presented as supplementary information, without prejudice to the set of financial statements.

All references to the pronouncements of the CPC should also be understood as references to the corresponding IFRS pronouncements, and vice versa, and it should be noted that, in general, the early adoption of revisions or new IFRS is not possible in Brazil.

2.2 NEW PRONOUNCEMENTS, CHANGES TO AND INTERPRETATIONS OF EXISTING PRONOUNCEMENTS

a) Amendments to accounting pronouncements applicable to periods ended June 30, 2016

- IASB Annual Improvement Cycle (2012–2014) Annually, IASB makes minor amendments to a series of pronouncements to clarify the current standards and avoid multiple interpretations. In this cycle, IFRS 5 "Non-Current Assets Held for Sale and Discontinued Operations", IFRS 7 "Financial Instruments: Disclosures", IAS 19 "Employee Benefits", and IAS 34 "Interim Financial Reporting" were reviewed. No material impacts arising from this change to the consolidated financial statements of the company were identified.
- Amendment to IFRS 11 "Joint Arrangements" This amendment establishes accounting criteria for the
 acquisition of interest in joint ventures and joint operations, which constitute businesses, in accordance with
 the methodology established in IFRS 3 "Business Combinations". The impact of this amendment will be
 felt only in the case of an acquisition of joint control.
- Amendment to IAS 16 "Property, Plant and Equipment" and IAS 38 "Intangible Assets" This
 amendment clarifies the basic principle for depreciation and amortization as being the expected pattern of
 consumption of future economic benefits embodied in the asset. No material impacts arising from this
 change on the consolidated financial statements of ITAÚSA were identified.

- Amendment to IAS 1 "Presentation of Financial Statements" The purpose of this amendment is to encourage companies to choose which information is relevant to the financial statements; to do this, it is necessary to determine which information is immaterial. The standard also clarifies that materiality is also applicable to the whole set of financial statements, including the notes thereto, and it is applicable to any and all disclosure requirements under the IFRS. The main impacts identified are related to the disclosure of accounting policies and judgments relating to materiality in the notes.
- Amendment to IAS 28, IFRS 10 and IFRS 12 "Applying the Consolidation Exception"; this document sets out guidelines for the application of the concept of investment entities. No material impacts arising from this change on the consolidated financial statements of ITAÚSA were identified.

b) Accounting pronouncements recently issued and applicable to future periods

The following pronouncements will be applicable for periods after the date of these consolidated financial statements and have not been adopted early:

- Amendment to IAS 12 "Income Taxes" This amendment includes clarification regarding the recognition
 of deferred taxes for unrealized losses on debt instruments measured at fair value, and is effective for the
 years started on or after January 1, 2017. The possible impacts arising from the adoption of this change
 are being assessed, and this assessment will be completed by the date from which this standard is in
 force.
- IFRS 9 "Financial Instruments" This pronouncement is meant to replace IAS 39 "Financial Instruments": Recognition and Measurement. IFRS 9 Includes: (a) a logical model for classification and measurement; (b) a single impairment model for financial instruments, which provides a response to expected losses; (c) the exclusion of volatility in results arising from own credit risk; and (d) a new approach to hedge accounting. IFRS 9 will come into effect for years beginning on or after January 1, 2018. The possible impacts arising from the adoption of this amendment will be assessed up to the date on which this standard becomes effective.
- IFRS 15 "Revenue from Contracts with Customers" This pronouncement requires the recognition of revenue arising from the transfer of goods or services to customers at amounts that reflect the company's expectation of receiving as return the rights to these goods or services. IFRS 15 supersedes IAS 18, IAS 11, and related interpretations (IFRICs 13, 15 and 18), and is effective for the years beginning on or after January 1, 2018. Its early adoption is permitted by the IASB. The possible impacts arising from the adoption of this amendment will be assessed up to the date on which this standard becomes effective.
- Amendments to IFRS 10 "Consolidated Financial Statements" and IAS 28 "Investments in Associates and Joint Ventures". These amendments relate to an inconsistency between the requirements of IFRS 10 and IAS 28 (2011) regarding the sale or contribution of assets between an investor and its associates or joint ventures. The effective date has not been defined by the IASB yet. No material impacts arising from this change to the consolidated financial statements of the company were identified.

There are no other IFRS standards or IFRIC interpretations that have not yet come into force and that could have a significant impact on the company and its subsidiaries.

2.3 CRITICAL ACCOUNTING ESTIMATES AND JUDGMENTS

The preparation of the individual and consolidated financial statements in compliance with the CPCs requires Management to make estimates and assumptions that affect the reported amounts of assets, liabilities and contingent liabilities at the date of the consolidated financial statements, as well as the reported amounts of revenue, expenses, gains and losses over the reporting and subsequent periods, because actual results may differ from those determined in accordance with these estimates and assumptions.

All estimates and assumptions made by Management are in compliance with the CPCs and represent the current best estimates made in compliance with the applicable rules. Estimates and judgments are evaluated on an ongoing basis, considering past experience and other factors.

The consolidated financial statements reflect a variety of estimates and assumptions. The critical accounting estimates and assumptions that have the most significant impact on the carrying amounts of assets and liabilities are described below:

a) Deferred income tax and social contribution

As explained in Note 2.4m, deferred tax assets are recognized only in relation to temporary differences and losses carried-forward to the extent that it is probable that ITAÚSA and its subsidiaries will generate future taxable profits for their utilization. The expected realization of the deferred tax assets of ITAÚSA and its subsidiaries is based on the projection of future income and other technical studies, as disclosed in Note 12. The carrying amount of deferred tax assets was R\$ 893 at June 30, 2016 (R\$ 816 at December 31, 2015).

b) Fair value of financial instruments, including derivatives

The fair value of financial instruments, including derivatives that are not traded in active markets, is determined using valuation techniques. This calculation is based on assumptions that take into consideration Management's judgment regarding market information and conditions existing as at the balance sheet date.

ITAÚSA and its subsidiaries rank the fair value measurements using a fair value hierarchy that reflects the significance and observable nature of inputs adopted as part of the measurement process. There are three broad levels related to the fair value hierarchy, detailed in Note 27.

ITAÚSA and its subsidiaries believe that all of the methodologies they have adopted are appropriate and consistent with those used by other market participants. Regardless of this fact, the adoption of other methodologies or the use of different assumptions to estimate fair values may result in different fair value estimates.

The methodologies used to estimate the fair value of certain financial instruments are also described in Note 27.

c) Contingent assets and liabilities

ITAÚSA and its subsidiaries periodically review their contingencies. These contingencies are evaluated based on Management's best estimates, taking into account the opinion of legal counsel, when there is a likelihood that financial resources will be required to settle the obligations and the amounts may be reasonably estimated.

Contingencies classified as probable losses are recognized in the balance sheet under "Provision."

Contingent amounts are measured using appropriate models and criteria, despite uncertainty surrounding the ultimate timing and amounts, as detailed in Note 15.

The carrying amount of these contingencies at June 30, 2016 was R\$ 885 (R\$ 771 at December 31, 2015).

d) Risk of variations in the fair value of biological assets

ITAÚSA and its subsidiaries use several estimates to value their forestry reserves, in accordance with the methodology established by CPC 29/IAS 41 – "Agriculture". These estimates are based on market references, and are subject to changes that could impact on the consolidated financial information. Specifically, a 5% reduction in standing wood prices would result in a reduction in the fair value of biological assets to R\$ 49, net of tax effects. If the discount rate used were increased by 0.5%, this would result in a reduction in the fair value of biological assets of about R\$ 10, net of tax effects.

e) Benefits of pension plans

The current value of assets related to pension plans depends on a number of factors that are determined based on actuarial calculations, which use several assumptions. Among the assumptions adopted to calculate these amounts are assumptions regarding the discount rate and the current market conditions. Any changes in these assumptions will affect the corresponding book values.

f) Estimated impairment of goodwill

ITAÚSA and its subsidiaries test goodwill on an annual basis or if there is an indication that the goodwill may be impaired, in compliance with the accounting policy presented in Note 2.4. The balance could be impacted on by changes in the economic or market scenario.

2.4 SUMMARY OF MAIN ACCOUNTING PRACTICES

a) Consolidation and equity method

I. Subsidiaries

In compliance with CPC 36 / IAS 27 – "Consolidated Financial Statements", subsidiaries are entities over which ITAÚSA holds control. ITAÚSA controls an entity when it is exposed to, or is entitled to, variable returns arising from its involvement with that entity and it is capable of influencing these returns.

The table below shows the fully consolidated subsidiaries and joint ventures that are accounted for under the equity method.

	Incorporation country	Activity	Interest in capital at 06/30/2016	Interest in capital at 12/31/2015
Joint ventures				
IUPAR - Itaú Unibanco Participações S.A.	Brazil	Holding company	66.53%	66.53%
Itaú Unibanco Holding S.A.	Brazil	Holding company/Financial institution	37.31%	37.36%
Full consolidation				
Duratex S.A.	Brazil	Wood and bathroom porcelain and metals	35.57%	35.53%
Elekeiroz S.A.	Brazil	Chemical products	96.49%	96.49%
Itaúsa Empreendimentos S.A.	Brazil	Service	100.00%	100.00%
Itautec S.A.	Brazil	Information technology	98.93%	97.80%
ITH Zux Cayman	Cayman Islands	Holding	100.00%	100.00%
RT Diamond Multimercado Crédito Privado Fundo de Investimento	Brazil	Exclusive investment fund	100.00%	100.00%

II. Business combinations

Accounting for business combinations under CPC 15 / IFRS 3 – "Business Combinations" is applicable when a business is acquired. Under CPC 15 / IFRS 3, a business is defined as an integrated set of activities and assets that is conducted and managed for the purpose of providing a return to investors, or cost reduction or other economic benefits. In general, a business consists of inputs and processes applied to those inputs and the resulting outputs that are or will be used to generate income. If there is goodwill inherent in a set of activities or transferred assets, this is presumed to be a business. For acquisitions that meet the definition of businesses, accounting under the acquisitions method is required.

The acquisition cost is measured at the fair value of the assets delivered, equity instruments issued and liabilities incurred or assumed at the exchange date, plus costs directly attributable to the acquisition. Acquired assets and assumed liabilities and contingent liabilities identifiable in a business combination are initially measured at their fair value at the acquisition date, regardless of the existence of non-controlling interests. The excess of the acquisition cost over the fair value of identifiable net assets acquired is accounted for as goodwill.

The treatment of goodwill is described in Note 2.4 j. If the acquisition cost is lower than the fair value of the identifiable net assets acquired, the difference is recognized directly in income.

For each business combination, the acquirer should measure any non-controlling interest in the acquired company at the fair value or at an amount proportional to its interest in net assets of the acquired company.

III. Transactions with non-controlling interests

CPC 36 / IAS 27 – "Consolidated Financial Statements" establishes that changes in ownership interests in a subsidiary, that do not result in a change of control are accounted for as capital transactions and any difference between the amount paid and the carrying value of the stake held by non-controlling stockholders is recognized directly in consolidated stockholders' equity.

b) FOREIGN CURRENCY TRANSLATION

II. Functional and presentation currency

The consolidated financial statements of ITAÚSA and its subsidiaries are presented in Brazilian reais. The real is the functional currency of ITAÚSA and its subsidiaries, and the presentation currency of these consolidated financial statements. For each investment held, ITAÚSA and its subsidiaries have defined the functional currency.

CPC 02 / IAS 21 – "The Effects of Changes in Foreign Exchange Rates and the Translation of Financial statements" defines the functional currency as the currency of the primary economic environment in which the entity operates. If the indicators are mixed and the functional currency is not obvious, Management has to use its judgment to determine the functional currency that most faithfully represents the economic effects of the entity's operations, focusing on the currency that mainly influences the pricing of transactions. Additional indicators include the currency in which financing or in which funds from operating activities are generated or received, as well as the nature of activities and the extent of transactions between the foreign subsidiaries and the other entities of the consolidated group.

The assets and liabilities of subsidiaries with a functional currency other than the Brazilian real are translated as follows:

- Assets and liabilities are translated at the closing rate at the balance sheet date;
- Income and expenses are translated at monthly average exchange rates;
- Exchange differences arising from translation are recorded in "Cumulative comprehensive income".

III. Foreign currency transactions

Foreign currency transactions are translated into the functional currency using the exchange rates prevailing at the dates of the transactions. Foreign exchange gains and losses resulting from the settlement of such transactions and from the translation at period-end exchange rates of monetary assets and liabilities denominated in foreign currencies are recognized in the Consolidated Statement of Income under "Income or financial expenses".

In the case of changes in the fair value of monetary assets denominated in foreign currency classified as available for sale, the exchange differences resulting from a change in the amortized cost of the instrument are separated from all other changes in the carrying amounts of the instruments. The exchange differences resulting from a change in the amortized cost of the instrument are recognized in the income statement, while those resulting from other changes in the carrying amount, except impairment losses, are recognized in "Cumulative comprehensive income" until derecognition or impairment.

c) CASH AND CASH EQUIVALENTS

ITAÚSA CONSOLIDATED defines "cash and cash equivalents" as cash and current accounts in banks (included under the heading "Cash and deposits on demand"), securities and financial assets that have original maturities equal to or less than 90 days, as shown in Note 3.

d) FINANCIAL ASSETS

I. Classification

ITAÚSA and its subsidiaries classifies its financial assets, upon initial recognition, depending on the purpose for which they are acquired. The classifications used are: designated at fair value through profit or loss, held-to-maturity, loans and receivables and available-for-sale financial assets.

(a) Financial assets designated at fair value through profit or loss

Financial assets at fair value through profit or loss are financial assets held for trading.

A financial asset is classified in this category if it is acquired particularly to be sold in the short term. Assets in this category are classified as current assets.

(b) Held-to-maturity financial assets

Held-to-maturity investments are non-derivative financial assets with fixed or determinable payments and fixed maturities that an entity has the positive intention and ability to hold to maturity, other than those that the entity designates upon initial recognition as being at fair value through profit or loss.

(c) Loans and receivables

These are non-derivative financial assets that are not quoted in an active market and that have either fixed or determinable payments. They are presented as current assets, except for those the maturity period of wich is in excess of 12 months after the balance sheet date (these are classified as non-current assets). Financial assets recognized by ITAÚSA and its subsidiaries in this category of financial instruments are mainly: cash and cash equivalents, trade accounts receivable, and securities.

(d) Available-for-sale financial assets

Available-for-sale financial assets are non-derivative assets, which are designated in this category or which are not classified in any of the previous categories. They are recorded as noncurrent assets, unless Management intends to sell the investment within 12 months of the reported period date.

I. Recognition and measurement

Purchases and sales of financial assets are usually recognized as at the trade date. Investments are initially recognized at fair value plus transaction costs for all financial assets not classified at fair value through profit or loss. Financial assets are written off when the rights to receive cash flow have expired or have been transferred, in the latter case provided that ITAÚSA and its subsidiaries have substantially transferred all of the risks and benefits of the property. The available-for-sale financial assets are subsequently accounted for at fair value. Loans and receivables are accounted for at amortized cost, based on the effective interest rate method.

Exchange variations on non-monetary financial assets and liabilities, such as investments in shares classified as available for sale, are recognized in the "Other comprehensive income" account, under stockholders' equity.

When securities classified as available for sale are sold or impaired, accumulated adjustments to the fair value recognized in equity are included in the statement of income as "Financial Result".

Dividends from available-for-sale financial assets, such as investments in shares, are recognized in the statement of income as part of other revenue, when ITAÚSA and its subsidiaries right to receive dividends has been established.

The fair values of investments with public quotations are based on current purchase prices. If the market for a financial asset (and securities not listed on a stock exchange) is not active, ITAÚSA and its subsidiaries establish the fair value based on valuation techniques. These techniques include the use of transactions recently carried out with third parties, reference to other instruments that are substantially similar, discounted cash flow analysis and option pricing models that make the greatest possible use of information generated by the market and that rely to the least extent possible on information generated by the company's Management itself.

II- Offsetting of financial instruments

Financial assets and liabilities are offset against each other and the net amount is reported in the balance sheet solely when there is a legally enforceable right to offset the recognized amounts and there is an intention to settle them or to realize the asset and simultaneously settle the liability.

III. Impairment of financial assets

(i) Assets measured at amortized cost

ITAÚSA and its subsidiaries assesses at each balance sheet date whether there is objective evidence that a financial asset or group of financial assets is impaired. A financial asset or group of financial assets is impaired and impairment losses are incurred only if there is objective evidence of impairment as a result of one or more events occurring after the initial recognition of assets (a "loss event") and that loss event (or events) impact(s) on the estimated future cash flow of a financial asset or group of financial assets that may be reliably estimated.

The criteria adopted by ITAÚSA to determine whether there is objective evidence of impairment loss include:

- (i) Significant financial difficulty of the issuer or debtor;
- (ii) A breach of contract, such as default or late payment of interest or principal;
- (iii) Granting by the group, for economic or legal reasons related to the debtor's financial difficulty, of concessions to a borrower that a creditor would not usually consider;
- (iv)Probability that the debtor will file for bankruptcy or other financial reorganization;
- (v) The disappearance of an active market for that financial asset due to financial difficulties; or
- (vi)Indications from observable data that there is a measurable reduction in estimated future cash flow based on a portfolio of financial assets since the initial recognition of those assets, although the decrease cannot yet be identified with the individual financial assets in the portfolio, including:
 - Adverse changes in the payment condition of the debtors in the portfolio;
 - National or local economic conditions that are correlated with default on the assets in the portfolio.

The amount of impairment loss is measured as the difference between the asset's carrying amount and the present value of estimated future cash flow (excluding future credit losses that have not been incurred) discounted at the original effective interest rate of the financial assets. The book value of the asset is reduced and the loss amount is recognized in the statement of income. If an account receivable or an investment held to maturity has a variable interest rate, the discount rate used to measure an impairment loss is the effective interest rate established in accordance with the agreement. In practice, ITAÚSA and its subsidiaries may measure impairment based on the fair value of an instrument using an observable market price.

If, in a subsequent period, the impairment loss amount decreases and the reduction is objectively related to an event that has taken place after the impairment is recognized (such as an improvement in the debtor's credit rating), the reversal of the previously recognized loss will be recognized in the statement of income.

(ii) Assets classified as available-for-sale

ITAÚSA and its subsidiaries assesses at each balance sheet date whether there is objective evidence that a financial asset or a group of financial assets is impaired.

In the case of investments in equity securities classified as available-for-sale, a significant or long-lasting decrease in the fair value of the security below its cost is evidence that the asset is impaired. Should there be any evidence of this type for available-for-sale financial assets, the cumulative loss – measured as the difference between the acquisition cost and the current fair value, less any impairment loss on the financial asset previously recognized in income (loss) – will be excluded from equity and recognized in the statement of income.

Equity instrument impairment losses recognized in the statement of income are not reversed through the statement of income.

e) DERIVATIVE FINANCIAL INSTRUMENTS AND HEDGING ACTIVITIES

Derivatives are initially recognized at fair value on the date when the derivative agreement is entered into, and are subsequently remeasured at fair value through the results.

Derivatives are contracted as a form of financial risk management, and the ITAÚSA policy is not to enter into leveraged derivative transactions.

Although the Company does not have a hedge accounting policy, it has designated certain debts at fair value through profit or loss, because of the existence of derivative financial assets directly related to loans, as a means of avoiding the recognition of gains and losses in different periods.

Hedges of net investments in foreign operations are recorded as cash flow hedges. Any gain or loss on the hedging instruments is recognized in stockholders' equity in "Carrying value adjustments", and the gains or losses related to the non-effective portion are reported in the statement of income immediately in "Other (losses) / gains, net".

Gains and losses accumulated in equity are included in the statement of income when the foreign operation is partially or totally transferred or sold.

f) TRADE ACCOUNTS RECEIVABLE

Trade accounts receivable are recorded and maintained at the nominal value of the amounts obtained on sales of products, plus exchange variations, where applicable. Trade accounts receivable substantially relate to short-term operations and are, therefore, not discounted to present value as no significant adjustment would arise therefrom. The provision for doubtful receivables (allowance for doubtful accounts or impairment) is constituted based on the analysis of risks regarding the realization of the credits receivable, in amounts considered sufficient by management to cover potential losses on the realization of these assets.

Recoveries of written-off items are credited to "Other operating income", in the statement of income.

g) INVENTORY

Inventory is stated at cost or net realizable value, whichever is lower. Cost is determined using the average cost of purchase or production. The cost of finished goods and products in progress comprises raw materials, direct labor, and other direct costs, excluding borrowing costs, and is recognized in income when products are sold. When applicable, a valuation allowance is recognized for inventory, product obsolescence and physical inventory losses.

Imports in transit are stated at the cost of each import.

The net realizable value is the selling price estimated in the ordinary course of business, less the applicable variable selling expenses.

h) INVESTMENTS IN ASSOCIATES AND JOINT VENTURES

I. Associates

In conformity with CPC 18 / IAS 28 – "Investment in Affiliates, Subsidiaries and Joint-Ventures", associates include those companies over which the investor has significant influence, but not control; significant influence is usually presumed to exist when an interest in the voting capital of 20% to 50% is held. Investments in these companies are initially recognized at the cost of acquisition and subsequently accounted for under the equity method. Investments in unconsolidated companies include the goodwill identified upon acquisition, net of any cumulative impairment loss.

II. Joint ventures

In accordance with CPC 19 / IAS 31 – "Investments in Joint Businesses", investments in joint businesses are classified as joint operations or joint ventures.

The classification depends on the contractual rights and obligations held by each investor, rather than the legal structure of the joint business.

The share of ITAÚSA and its subsidiaries, in the profits or losses of their unconsolidated companies after acquisition is recognized in the consolidated statement of income. The share of changes in the reserves of corresponding stockholders' equity of their unconsolidated companies is recognized in their own reserves in stockholders' equity. The cumulative changes after acquisition are adjusted against the carrying amount of the investment. When the share of ITAÚSA and its subsidiaries in the losses of an unconsolidated company is equal to or above their interest in the unconsolidated company, including any other receivables, ITAÚSA and its subsidiaries do not recognize additional losses, unless they have incurred any obligations or made payments on behalf of the unconsolidated company.

Unrealized gains on transactions between ITAÚSA and its subsidiaries and its unconsolidated companies are eliminated to the extent of the interest of ITAÚSA and its subsidiaries. Unrealized losses are also eliminated, unless the transaction provides evidence of the impairment of the asset transferred. The accounting policies of unconsolidated companies have been changed, when necessary, to ensure consistency with the policies adopted by ITAÚSA and its subsidiaries.

If the interest in the unconsolidated company decreases, but ITAÚSA CONSOLIDATED retains significant influence, only a proportional amount of the amounts previously recognized in "Other comprehensive income" is reclassified to income, when appropriate.

Gains and losses from dilution arising from investments in unconsolidated companies are recognized in the consolidated statement of income under "Share of income in associates and joint ventures".

i) FIXED ASSETS

In accordance with CPC 27 / IAS 16 – "Property, Plant and Equipment", fixed assets are recognized at cost of acquisition less accumulated depreciation, which is calculated using the straight-line method and rates based on the estimated useful lives of these assets. These rates are presented in Note 9.

The residual values and useful lives of assets are reviewed and adjusted, if appropriate, at the end of each year.

ITAÚSA and its subsidiaries review their assets in order to identify whether any indication of impairment exists. If such indications are identified, fixed assets are tested for impairment. In accordance with CPC 01 / IAS 36 – "Impairment of Assets", impairment losses are recognized at the amount for which the carrying amount of the asset (or group of assets) exceeds the recoverable amount, and they are recognized in the consolidated statement of income. The recoverable amount of an asset is defined as the higher of its fair value less costs to sell and its value in use. For the purposes of assessing impairment, assets are grouped at the lowest level for which independent cash flow can be identified (cash-generating units.). The assessment can be made at an individual asset level when the fair value less cost to sell can be determined reliably.

Gains and losses on disposals of fixed assets are recognized in the consolidated statement of income under "Other (losses)/gains, net".

j) GOODWILL

In accordance with CPC 15 / IFRS 3 – "Business Combinations", goodwill represents the excess of the cost of an acquisition over the fair value of the net identifiable assets and liabilities of the entity acquired at the date of acquisition. Goodwill is not amortized, but its recoverable amount is tested for impairment annually or when there is any indication of impairment, using an approach that involves the identification of cash-generating units and estimates of fair value less cost to sell and/or value in use.

As defined in CPC 01 / IAS 36 – "Impairment of Assets", a cash-generating unit is the lowest identifiable group of assets that generates cash flow that is independent of the cash inflows from other assets or groups of assets. Goodwill is allocated to cash-generating units for the purpose of impairment testing. The allocation is made to those cash-generating units that are expected to benefit from the business combination.

CPC 01 / IAS 36 determines that an impairment loss shall be recognized for a cash-generating unit if the recoverable amount of the cash-generating unit is less than its carrying amount. The loss shall be allocated first to reduce the carrying amount of any goodwill allocated to the cash-generating unit, and then to the other assets of the unit on a pro rata basis in respect of the carrying amount of each asset. The loss cannot reduce the carrying amount of an asset below the higher of its fair value less costs to sell or its value in use. The impairment losses on goodwill cannot be reversed.

The goodwill of unconsolidated companies is reported as part of the investments in the consolidated balance sheet under "Investments in associates and jointly controlled entities", and the impairment testing is carried out in relation to the total balance of the investments (including goodwill).

k) INTANGIBLE ASSETS - OTHER INTANGIBLE ASSETS

Intangible assets are non-physical assets, including software and other assets, and are initially recognized at cost. Intangible assets are recognized when they arise from legal or contractual rights, their costs can be reliably measured, and if, in the case of intangible assets not arising from separate acquisitions or business combinations, it is probable that future economic benefits will arise from their use. The balance of intangible assets relates to assets acquired or internally generated.

Intangible assets may have finite or indefinite useful lives. Intangible assets with finite useful lives are amortized using the straight-line method over their estimated useful lives. Intangible assets with indefinite useful lives are not amortized, but are tested annually in order to identify any indication of impairment.

ITAÚSA and its subsidiaries assess their intangible assets semi-annually in order to identify whether any indications of impairment exist, as well as the possible reversal of previous impairment losses. If any such indications are found, intangible assets are tested for impairment. In accordance with CPC 01 / IAS 36, impairment losses are recognized as the difference between the carrying and recoverable amount of an asset (or group of assets) in the consolidated statement of income. The recoverable amount of an asset is defined as the higher of its fair value less costs to sell or its value in use. For the purpose of assessing impairment, assets are grouped at the lowest level for which cash flow can be separately identified (the cash-generating unit level). The assessment can be made at an individual asset level when the fair value less cost to sell can be determined reliably.

As provided for in CPC 4 / IAS 38 – "Intangible Assets", ITAÚSA and its subsidiaries have chosen the cost model to measure their intangible assets after their initial recognition.

I) BIOLOGICAL ASSETS

Forest reserves are recognized at their fair value, less estimated costs to sell at harvest time, in accordance with Note 11. For immature plantations (up to one year of life), their cost is considered to be close to their fair value. Gains and losses arising from the recognition of a biological asset at its fair value, less costs to sell, are recognized in the statement of income. The depletion appropriated in the statement of income is formed by the portion of the formation cost and the portion related to the difference of the fair value.

m) INCOME TAX AND SOCIAL CONTRIBUTION

There are two components of the provision for income tax and social contribution: current and deferred.

The current income tax expense approximates the taxes to be paid or recovered for the applicable period. Current assets and liabilities are recorded in the balance sheet under "Tax assets – income tax and social contribution - current" and "Tax liabilities – income tax and social contribution - current", respectively.

The deferred income tax and social contribution represent deferred tax assets and liabilities, and are based on the differences between the tax bases of assets and liabilities and the amounts reported in the financial statements at each year-end. Deferred tax assets, including those arising from tax losses, are only recognized when it is probable that future taxable income will be available for offsetting. Deferred tax assets and liabilities are recognized in the balance sheet under "Tax assets – income tax and social contribution – deferred" and "Tax liabilities – income tax and social contribution – deferred", respectively.

Income tax and social contribution expenses are recognized in the consolidated statement of income under "Income tax and social contribution", except when they relate to items directly recognized in "Cumulative comprehensive income", such as: deferred tax on the fair value measurement of available-for-sale financial assets, and tax on cash flow hedges. Deferred taxes on such items are initially recognized in "Cumulative comprehensive income" and subsequently recognized in "Income" together with the recognition of the gain/loss originally deferred.

Changes in tax legislation and tax rates are recognized in the consolidated statement of income under "Income tax and social contribution" in the period in which they are enacted. Interest and fines are recognized in the consolidated statement of income under "General and administrative expenses". Income tax and social contribution are calculated at the rates shown below, considering the respective taxable bases, based on the current legislation related to each tax, which, in the case of the operations in Brazil, are equal for all the reporting periods as follows:

Income tax	15%
Additional income tax	10%
Social contribution	9%

In order to determine the proper level of provision for taxes to be maintained for uncertain tax positions, a twophase approach has been applied, according to which a tax benefit is recognized if it is more probable than not that a position can be sustained. The benefit amount is then measured as the highest tax benefit when its probability of realization is over 50%.

n) EMPLOYEE BENEFITS

Pension plans - defined contribution

The subsidiaries of ITAÚSA offer a defined contribution plan to all employees, managed by Fundação Itaúsa Industrial. The plan regulations provide for contributions by sponsors that range from 50% to 100% of the amount contributed by the employees. ITAÚSA and its subsidiaries have offered this defined contribution plan to their employees in the past, but this plan is being extinguished and no new participants can be enrolled.

Regarding the defined contribution plan, there is no additional payment obligation after the contribution is made. Contributions are recognized as expenses for employee benefits, when due. Contributions made in advance are recognized as an asset in the proportion in which these contributions cause an effective reduction in future payments.

o) STOCK-BASED COMPENSATION

Stock-based compensation is accounted for in accordance with CPC 10 / IFRS 2 – "Share Based Payment", which requires an entity to measure the value of equity instruments granted, based on their fair value as at the grant dates of the options. This cost is recognized during the vesting period of the right to exercise the instruments.

The total amount to be expensed is determined with reference to the fair value of the options granted, excluding the impact of any service and non-market performance vesting conditions (notably an employee remaining with the entity over a specified time period). The fulfillment of non-market vesting conditions is included among the assumptions regarding the number of options that are expected to be exercised. At the end of each period the entity revises its estimates regarding the number of options that are expected to be exercised based on non-market vesting conditions. It recognizes the impact of revision to the original estimates, if any, in the statement of income, with a corresponding adjustment to the stockholders' equity.

When the options are exercised, the subsidiaries generally deliver treasury shares to the beneficiaries.

The fair value of stock options is estimated using option pricing models that take into account the exercise price of the option, the current stock price, the risk-free interest rate, the expected volatility of the stock price and the life-span of the option.

All stock-based compensation plans established by subsidiaries correspond to plans that can be settled exclusively through the delivery of shares – Note 17.

p) LOANS AND FINANCING

Borrowing is initially recognized at its fair value when funds are received, net of transaction costs, and subsequently stated at amortized cost – that is, with the addition of charges and interest proportional to the period that has elapsed (calculated on a pro rata basis), using the effective interest rate method, except for borrowing that is hedged by derivative instruments, which is stated at fair value.

Borrowing costs that are directly attributable to the acquisition, construction or production of a qualifying asset, i.e. an asset in respect of which a substantial period of time is required to prepare it for its intended use or sale, are capitalized as part of the cost of the asset when it is probable that these costs will result in future economic benefits to the entity that can be reliably measured. Other borrowing costs are recognized as expenses in the year in which they are incurred.

q) CAPITAL AND TREASURY SHARES

Capital

Common and preferred shares are classified in stockholders' equity. The additional costs directly attributable to the issue of new shares are included in stockholders' equity as a deduction from the amount raised, net of taxes.

Treasury shares

Common and preferred shares that are repurchased are recorded in stockholders' equity under "Treasury shares" at their average purchase prices.

Treasury shares that are subsequently sold, such as those sold to grantees under ITAÚSA's stock option plan, are recorded as a reduction in "treasury shares", measured at the average price of treasury stock held at that date.

The difference between the sale price and the average price of the treasury shares is recorded as a reduction or an increase in "Additional paid-in capital" depending upon the circumstances. The cancellation of treasury shares is recorded as a reduction in treasury shares against appropriated reserves, at the average price of the treasury shares at the cancellation date.

r) DIVIDENDS AND INTEREST ON CAPITAL

Pursuant to the Company's bylaws, the stockholders are entitled to a mandatory minimum dividend of 25% of the net income for the year, in the form of quarterly payments, adjusted in accordance with the legislation in force. Minimum dividend amounts established in the bylaws are recorded as liabilities at the end of each quarter. Any other amount above the mandatory minimum dividend is accounted for as a liability when it is approved by the stockholders at a Stockholder's Meeting. Since January 1, 1996, Brazilian companies have been permitted to apply a tax-deductible nominal interest rate charge on net equity (called interest on capital).

For accounting purposes interest on capital is treated as a dividend and is presented as a reduction of stockholders' equity in the financial statements. The related tax benefit is recorded in the statement of income.

s) EARNINGS PER SHARE

Earnings per share are computed by dividing the net income attributable to the owners of ITAÚSA by the weighted average number of common and preferred shares outstanding for each reporting period. The weighted average number of shares is computed based on the periods for which the shares were outstanding.

Earnings per share are presented based on the two types of stock issued by ITAÚSA. Both types, common and preferred, participate in dividends on substantially the same basis, except that preferred shares are entitled to a priority non-cumulative minimum annual dividend of R\$ 0.01 per share. Earnings per share are computed based on the distributed earnings (dividends and interest on capital) and undistributed earnings of ITAÚSA after giving effect to the preference indicated above, without regard to whether the earnings will ultimately be fully distributed. Earnings per share amounts have been determined as if all earnings had been distributed and computed following the requirements of CPC 41 / IAS 33 – "Earnings per Share".

t) REVENUE

Sales of products

Revenue from the sale of products is recognized in income at the time when all risks and benefits inherent in the product are transferred to the purchaser. Revenue is not recognized if there is a significant uncertainty regarding its realization.

u) SEGMENT INFORMATION

CPC 22 / IFRS 8 – "Segment Information" determines that operating segments must be disclosed consistently with the information provided to the chief operating decision-maker, who is the person or group of persons who allocates resources to the segments and assesses their performance. ITAÚSA considers that its Board of Directors is the chief operating decision-maker.

ITAÚSA has the following business segments: the Financial Area and the Industrial Area, subdivided into Duratex, Itautec and Elekeiroz.

Segmental information is presented in Note 25.

NOTE 3 - CASH AND CASH EQUIVALENTS

For the purpose of the consolidated statements of cash flow, cash and cash equivalents include the following items (amounts with original maturity terms that are equal to or less than 90 days):

	06/30/2016	12/31/2015
Cash and deposits on demand	33	80
Investments in fixed income and investment funds	328	348
Bank deposit certificates	1,352	944
Repurchase agreements	643	802
Total	2,356	2,174

We point out that in the period were no investment and financing transactios that not have affected cash or cash equivalents.

NOTE 4 - FINANCIAL ASSETS HELD FOR TRADING

	06/30/2016	12/31/2015
Subordinated financial bills	61	61
Financial treasury bills	234	221
Total	295	282

NOTE 5 - TRADE ACCOUNTS RECEIVABLE

Trade Accounts Receivable	06/30/2016	12/31/2015
Domestic customers	855	864
Foreign customers	117	148
Related parties	49	43
Impairment	(66)	(59)
Total	955	996

The balances of accounts receivable by maturity are as follows:

Maturities	06/30/2016	12/31/2015
Not yet due	901	931
Past-due up to 30 days	19	29
From 31 to 60 days	5	10
From 61 to 90 days	3	4
From 91 to 180 days	7	7
More than 180 days	86	74
Total	1,021	1,055

Below are the changes in the allowance for doubtful accounts:

	06/30/2016	12/31/2015
Opening balance	(59)	(43)
Constitution of provision	(11)	(19)
Reversal (income statement)	1	1
Write-offs	3	6
Acquisition of DuchaCorona	-	(4)
Closing Balance	(66)	(59)

NOTE 6 - OTHER ASSETS AND LIABILITIES

a) Other assets

•	06/30	/2016	12/31/2015		
	Current	Non-Current	Current	Non-Current	
Other financial assets	783	271	919	257	
Deposits as guarantees for contingent liabilities	-	94	-	104	
Dividends and interest on stockholders' equity receivable	727	-	835	-	
Amounts receivable from the sale of fixed assets	6	15	19	9	
Retirement plan assets (Note 24)	-	115	3	122	
Government debt certificates	-	11	-	10	
Acquisition escrow accounts	4	32	5	12	
Other amounts receivable	46	4	57	-	
Other non-financial assets	32	20	13	-	
Prepaid expenses	22	-	6	-	
Other	10	20	7	-	

b) Other liabilities

,	06/30	/2016	12/31/2015		
	Current	Non-Current	Current	Non-Current	
Suppliers	282	-	271	-	
Personnel provision	140	-	147	-	
Partnerships in which some partners are passive (1)	31	94	108	-	
Advances from customers	18	5	22	6	
Acquisitions of companies	19	33	24	33	
Deferred income	6	-	7	-	
Freight and insurance payable	21	-	17	-	
Commission payable	10	-	8	-	
Acquisitions of reforestation areas and fixed assets	9	-	8	-	
Provision for warranties and restructuring costs	4	29	17	28	
Other	89	-	32	33	
Total	629	161	661	100	

⁽¹⁾ Refers to the value of the participation of third parties in the reforestation projects the group, to which the Duratex subsidiary Duratex Florestal has contributed forest assets, basically forest reserves and the equity holders have contributed in kind.

NOTE 7 – INVENTORY

	06/30/2016	12/31/2015
Raw materials, supplies and packaging	326	386
Finished products	396	361
Work in progress	121	117
Showrooms	108	107
Advances to suppliers	3	3
Allowance for inventory losses	(3)	(6)
Total	951	968

The cost of inventory recognized in results and included in "Cost of products and services" totaled R\$ 1,819 at June 30, 2016 (R\$ 1,816 at June 30, 2015).

At June 30, 2016 and December 31, 2015, the subsidiaries of ITAÚSA did not have any inventory pledged as collateral.

NOTE 8 – INVESTMENTS

I) ITAÚSA

a) Subsidiaries and joint ventures stockholders' equity

	Joint V	entures	Subsidiaries				
Stockholders' equity	Itaú Unibanco Holding S.A.	IUPAR - Itaú Unibanco Participações S.A.	Duratex S.A.	Elekeiroz S.A.	Itautec S.A.	Itaúsa Empreend. S.A.	ITH Zux Cayman company Ltd.
Stockholders' equity at 01/01/2015							
Capital	75,000	7,430	1,868	321	272	52	32
Treasury shares	(1,328)	-	(28)	-	-	-	-
Carrying value adjustments	(431)	(332)	405	(1)	-	2	-
Reserves	24,511	17,320	2,298	145	(163)	52	(31)
Other	1,508	-	-	-	-	-	-
Balance at 01/01/2015	99,260	24,418	4,543	465	109	106	1
Changes from 01/01 to 06/30/2015	4,699	1,372	67	(12)	(21)	(3)	_
Net income	11,518	1,539	104	(12)		(3)	
Treasury shares	(950)	-	-	- ′	-	- '	-
Dividends and interest on capital	(5,819)	(160)	(77)	_	_	_	_
Other comprehensive income	330	85	38	_	_	_	_
Other	(380)	(92)	2	-	-	-	-
Stockholders' equity at 06/30/2015							
Capital	85,148	12,430	1,868	322	272	62	38
Treasury shares	(2,342)	-	(28)	-	-	-	-
Carrying value adjustments	(101)	(247)	443	(1)	-	-	-
Reserves	19,727	13,607	2,327	132	(184)	41	(37)
Other	1,527	-	-	-	-	-	-
Balance at 06/30/2015	103,959	25,790	4,610	453	88	103	1
Stockholders' equity at 01/01/2016	05.440	10.100	4 000	000	070	000	47
Capital	85,148	12,430	1,868	322	272	262	47
Treasury shares	(4,353)	- (===)	(28)	-	-	-	-
Carrying value adjustments	(1,290)	(557)	459	-	-	-	-
Reserves	31,014	16,384	2,233	133	(195)	43	(45)
Other	1,733	- 20.057	- 4 522	-		- 205	- 2
Balance at 01/01/2016	112,252	28,257	4,532	455	77	305	
Changes from 01/01 to 06/30/2016	5,331	1,314	7	(28)	(20)	1	-
Net income	11,710	1,901	(31)	(28)	(14)	1	-
Treasury shares	173	-	-	-	-	-	-
Dividends and interest on capital	(5,100)	(198)	-	-	-	-	-
Other comprehensive income	(984)	(258)	(48)	-	-	-	-
Other	(468)	(131)	86	-	(6)	-	-
Stockholders' equity at 06/30/2016							
Capital	85,148	12,430	1,962	322	272	262	39
Treasury shares	(1,447)	-	(28)	-	-	-	-
Carrying value adjustments	(2,274)	(815)	411	-	-	-	-
Reserves	34,631	17,956	2,194	105	(215)	44	(37)
Other	1,525	-	-	-	-	-	-
Balance at 06/30/2016	117,583	29,571	4,539	427	57	306	2

b) Interest in capital of subsidiaries and joint ventures

Below is the composition of the share capital of subsidiaries and joint ventures, and the quantities held by ITAÚSA:

	Joint V	entures	Subsidiaries				
Interest in capital	Itaú Unibanco Holding S.A.	IUPAR - Itaú Unibanco Participações S.A.	Duratex S.A.	Elekeiroz S.A.	Itautec S.A.	Itaúsa Empreend. S.A.	ITH Zux Cayman Company Ltd.
Outstanding Common shares at 06/30/2015	2,770,034,003	710,454,184	663,079,679	14,518,150	11,199,367	752,189	12,200,000
Shares of capital	2,770,036,544	710,454,184	665,565,438	14,518,150	11,199,367	752,189	12,200,000
Treasury shares	(2,541)	-	(2,485,759)	-	-	-	-
Outstanding Preferred shares at 06/30/2015	2,679,105,186	350,942,273	-	16,967,020	-	-	-
Shares of capital	2,760,796,137	350,942,273	-	16,967,020	-	-	-
Treasury shares	(81,690,951)	-	-	-	-	-	-
Outstanding shares at 06/30/2015	5,449,139,189	1,061,396,457	663,079,679	31,485,170	11,199,367	752,189	12,200,000
Number of shares owned by ITAÚSA at 06/30/2015	1,071,116,200	706,169,365	235,621,037	30,379,121	10,953,371	752,189	12,200,000
Common shares	1,071,022,909	355,227,092	235,621,037	14,261,761	10,953,371	752,189	12,200,000
Preferred shares	93,291	350,942,273	-	16,117,360	-	-	-
Direct interest at 06/30/2015	_						
Interest in capital		66.53%	35.53%	96.49%	97.80%	100.00%	100.00%
Interest in voting capital	38.66%	50.00%	35.53%	98.23%	97.80%	100.00%	100.00%
				44.540.450		2 / 22 - 22	
Common shares in circulation at 06/30/2016	3,047,037,403	710,454,184	689,298,742	14,518,150	11,072,186	2,186,700	12,200,000
Shares of capital	3,047,040,198	710,454,184	691,784,501	14,518,150	11,199,367	2,186,700	12,200,000
Treasury shares	(2,795)	-	(2,485,759)	-	(127,181)	-	-
Preferred shares in circulation at 06/30/2016	2,882,688,341	350,942,273	-	16,967,020	-	-	-
Shares of capital	2,936,875,751	350,942,273	-	16,967,020	-	-	-
Treasury shares	(54,187,410)	-	-	-	-	-	-
Outstanding shares at 06/30/2016	5,929,725,744	1,061,396,457	689,298,742	31,485,170	11,072,186	2,186,700	12,200,000
Number of shares owned by ITAÚSA at 06/30/2016	1,178,227,819	706,169,365	245,169,699	30,379,121	10,953,371	2,186,700	12,200,000
Common shares	1,178,125,199	355,227,092	245,169,699	14,261,761	10,953,371	2,186,700	12,200,000
Preferred shares	102,620	350,942,273	-	16,117,360	-	-	-
Direct interest at 06/30/2016							
Interest in capital	(1) 19.87%	66.53%	35.57%	96.49%	98.93%	100.00%	100.00%
Interest in voting capital	(2) 38.66%	50.00%	35.57%	98.23%	98.93%	100.00%	100.00%

⁽¹⁾ Itaisa holds a direct interest in Itai Unibanco Holding S.A. of 19.87% and an indirect interest of 17.44% through the investment in the jointly-controlled subsidiary. Itai Unibanco Participações S.A.(IUPAR), which holds a 26.21% direct interest in Itai Unibanco Holding S.A., totaling 37.31% interest in the capital.

⁽²⁾ The direct interest in the common shares of Itaú Unibanco Holding S.A. is 38.66% and the indirect interest is 25.5% through the investment in the jointly-controlled subsidiary Itaú Unibanco Participações S.A. (IUPAR), which holds a 51% direct interest in the common shares of Itaú Unibanco Holding S.A., totaling 64.16% of the voting capital.

c) Changes in investments

	Joint \	/entures		Subsidiaries					
Investments	Itaú Unibanco Holding S.A.	IUPAR - Itaú Unibanco Participações S.A.	Duratex S.A.	Elekeiroz S.A.	Itautec S.A.	Itaúsa Empreend. S.A.	ITH Zux Cayman Company Ltd.	Total	
Investment balance at 01/01/2015									
Interest in capital	19,413	16,246	1,607	449	106	106	1	37,928	
Unrealized income (loss)	(14)	-	-	-	-	-	-	(14)	
Fair value - identifiable assets and liabilities	121	-	-	-	-	-	-	121	
Balance at 01/01/2015	19,520	16,246	1,607	449	106	106	1	38,035	
Changes from 01/01 to 06/30/2015	1,002	914	24	(12)	(21)	(3)	-	1,904	
Share of income	3,026	1,024	37	(12)	(21)	(3)	-	4,051	
Dividends and interest on capital	(2,017)	(106)	(27)	- '		- '	-	(2,150)	
Other comprehensive income	63	57	14	_	-	-	-	134	
Other	(70)	(61)	-	-	-	-	-	(131)	
Investment balance at 06/30/2015									
Interest in capital	20,435	17,160	1,631	437	85	103	1	39,852	
Unrealized income (loss)	(13)	-	-	-	-	-	-	(13)	
Fair value - identifiable assets and liabilities	100	-	-	-	-	-	-	100	
Balance at 06/30/2015	20,522	17,160	1,631	437	85	103	1	39,939	
Market value at 06/30/2015	68,918	-	1,725	252	143	•	•	71,038	
Investment balance at 01/01/2016									
Interest in capital	22,336	18,800	1,603	440	75	305	2	43,561	
Unrealized income (loss)	(13)	-	-,000	-	-	-	_	(13)	
Fair value - identifiable assets and liabilities (Note 23a)	93	_	_	_	_	-	_	93	
Balance at 01/01/2016	22,416	18,800	1,603	440	75	305	2	43,641	
Changes from 01/01 to 06/30/2016	1,021	874	4	(27)	(20)	1	-	1,853	
Share of income	3,107	1,264	(10)	(27)	(20)	1	-	4,315	
Dividends and interest on capital	(1,791)	(132)	- 1	- '		-	-	(1,923)	
Capital increase	-	`- ´	34	_	-	-	-	34	
Other comprehensive income	(195)	(172)	(17)	_	-	-	-	(384)	
Other	(100)	(86)	(3)	-	-	-	-	(189)	
Investment balance at 06/30/2016									
Interest in capital	23,364	19,674	1,607	413	55	306	2	45,421	
Unrealized income (loss)	(12)	-	-	-	-	-	-	(12)	
Fair value - identifiable assets and liabilities (Note 23a)	85	-	-	-	-	-	-	85	
Balance at 06/30/2016	23,437	19,674	1,607	413	55	306	2	45,494	
Market value at 06/30/2016	66,873		2,089	158	166			69,286	

II) ITAÚSA CONSOLIDATED

a) Composition of investments in associates and jointly controlled entities

	Interes: 12/31/2			12/31/2015	01/01 to 06/30/2015		
	Total	Voting	Stockholders' equity	rs' Investment balance Market value		Net income	Share of income
Itaú Unibanco Holding	37.36	64.16	112,252	22,416	58,179	11,518	- 3,026
IUPAR - Itaú Unibanco Participações	66.53	50.00	28,257	18,800	-	1,539	- 1,024
Total				41,216			4,050

	Interes: 06/30/2		06/30/2016		01/01 to 0	06/30/201	6	
	Total	Voting	Stockholders' equity	Investment balance	Market value	Net income	Share incom	
Itaú Unibanco Holding	37.31	64.16	117,584	23,437	66,873	11,710	- 3	3,107
IUPAR - Itaú Unibanco Participações	66.53	50.00	29,571	19,674	-	1,901	- 1	1,264
Other (*)	-			-	-		-	(5)
Total				43,111			4	4,366

^(*) Includes the result not arising from the net income of subsidiaries

b) Other information

The table below shows a summary of the financial information of the investees accounted for under the equity method:

Assets and liabilities (*)	06/30/2016	12/31/2015
Assets	1,316,344	1,276,424
Cash and cash equivalents	106,146	91,649
Financial assets	654,121	651,825
Loan operations and lease operations portfolio	468,787	447,404
Tax assets	43,968	52,158
Other assets	43,322	33,388
Liabilities	1,186,518	1,163,629
Deposits	309,032	292,610
Securities sold under repurchase agreements	339,687	336,643
Other financial liabilities	340,132	354,046
Reserves for insurance and private pensions	141,668	129,305
Civil, labor, tax and social security lawsuits	19,802	18,994
Other liabilities	36,197	32,031

^(*) Basically represented by Itaú Unibanco Holding.

Other Financial Information - Itaú Unibanco Holding	01/01 to	01/01 to
Other Financial information - Itau offibanco Holding	06/30/2016	06/30/2015
Interest and similar income	77,914	68,961
Interest and similar expenses	(45,393)	(34,992)
Net income before income tax and social contribution	22,964	12,023
Income tax and social contribution (*)	(10,944)	(306)
Net income	12,020	11,717
Net income attributable to the owners of the parent company	11,710	11,518
Other comprehensive income	(984)	330
Total comprehensive income	10,726	11,848

^(*) Considering the temporary effects of Law 13,169/15, which increases the social contribution tax rate to 20%, tax credits were accounted for based on their expected realization. There were no unrecorded deferred tax assets at 06/30/2016 or 12/31/2015.

NOTE 9 – FIXED ASSETS

Fixed Assets	Land	Buildings and Improvements	Equipment and facilities	Furniture and fixtures	Vehicles	Assets under development or construction	Other assets	Total
Balance at 12/31/2014								
Cost	727	1,115	4,169	53	56	318	142	6,580
Accumulated depreciation	-	(399)	(1,920)	(34)	(47)	-	(95)	(2,495)
Net book value	727	716	2,249	19	9	318	47	4,085
Changes from 01/01 to 06/30/2015	19	2	112	2	-	(90)	18	63
Acquisitions	10	2	28	1	1	158	12	212
Depreciation	-	(19)	(146)	-	(1)	-	(6)	(172)
Other	9	19	230	1	-	(248)	12	23
Balance at 06/30/2015								
Cost	746	1,136	4,427	55	57	228	169	6,818
Accumulated depreciation	-	(418)	(2,066)	(34)	(48)	-	(104)	(2,670)
Net book value	746	718	2,361	21	9	228	65	4,148
Annual depreciation rates (%)	-	4%	5% a 20%	10%	10%	-	4% a 20%	
Balance at 12/31/2015								
Cost	775	1,138	4,566	60	60	195	174	6,968
Accumulated depreciation	-	(413)	(2,215)	(37)	(50)	-	(107)	(2,822)
Net book value	775	725	2,351	23	10	195	67	4,146
Changes from 01/01 to 06/30/2016	(15)	(39)	(41)	(2)	-	(32)	4	(125)
Acquisitions	-	-	22	-	-	73	4	99
Write-offs	-	-	(2)	-	-	-	-	(2)
Depreciation	-	(18)	(148)	(2)	-	-	(7)	(175)
Transfers	-	(13)	109	-	-	(105)	8	(1)
Other	(15)	(8)	(22)	-	-	-	(1)	(46)
Balance at 06/30/2016								
Cost	760	1,118	4,672	60	60	163	185	7,018
Accumulated depreciation	-	(432)	(2,362)	(39)	(50)	-	(114)	(2,997)
Net book value	760	686	2,310	21	10	163	71	4,021
Annual depreciation rates (%)	-	4%	5% a 20%	10%	10%	-	4% a 20%	

NOTE 10 - INTANGIBLE ASSETS

Intangible Assets	Software	Trademarks and patents	Goodwill for future profitability	Customer portfolio	Total
Balance at 12/31/2014					
Cost	73	12	714	412	1,211
Accumulated amortization	(48)	(1)	-	(133)	(182)
Net value	25	11	714	279	1,029
Change from 01/01 to 06/30/2015	6	-	-	(13)	(7)
Acquisitions	8	1	-	-	9
Amortization expense	(3)	(1)	-	(14)	(18)
Other	1	=	-	1	2
Balance at 06/30/2015					
Cost	80	13	714	413	1,220
Accumulated amortization	(49)	(2)	-	(147)	(198)
Net value	31	11	714	266	1,022
Annual amortization rates	20%	-	-	6.67%	
Balance at 12/31/2015					
Cost	85	26	714	414	1,239
Accumulated amortization	(52)	(2)	=	(161)	(215)
Net value	33	24	714	253	1,024
Changes from 01/01 to 06/30/2016	4	(4)	5	(16)	(11)
Acquisitions	6	-	=	-	6
Amortization expense	(3)	-	-	(14)	(17)
Other	1	(4)	5	(2)	-
Balance at 06/30/2016					
Cost	92	22	719	412	1,245
Accumulated amortization	(55)	(2)	-	(175)	(232)
Net value	37	20	719	237	1,013
Annual amortization rates	20%	-	-	6.67%	

Goodwill for future profitability is a result of the following acquisitions:

	06/30/2016	12/31/2015
cquisitions		
Itaú Unibanco Holding (note 23)	437	437
Satipel	188	188
Thermosystem	26	26
Cerâmica Monte Carlo	22	22
Deca Nordeste	17	17
Duchacorona	5	-
Metalúrgica Jacareí	2	2
Other acquisitions	22	22
et value	719	714

NOTE 11 - BIOLOGICAL ASSETS (forest reserves)

ITAÚSA Consolidated, through its subsidiaries Duratex Florestal Ltda. and Tablemac S.A., owns eucalyptus and pine forest reserves that are mainly used as raw materials in the production of wood panels, floors and components, and are also sold to third parties.

These reserves guarantee the supply of wood to ITAÚSA's plants, and they also protect ITAÚSA from the future risk of increases in wood prices. The forest reserves are a sustainable operation and are integrated into ITAÚSA's industrial complexes which, together with the supply network, provides a high level of self-sufficiency in relation to the wood supply.

At June 30, 2016, approximately 177.1 thousand hectares of forest reserves were planted (170.3 thousand hectares at December 31, 2015) in the states of São Paulo, Minas Gerais, Rio Grande do Sul, Alagoas and Colombia.

a) Fair value estimate

The fair value is determined based on the estimated wood volume at the point of harvest, at the current prices for standing timber, except in the case of (i) forests that have up to one year of life which are stated at cost, as a result of a judgment that these amounts approximate their values; (ii) forests in the process of growth for which case the discounted cash flow method is used.

Biological assets are measured at fair value, less cost to sell at the point of harvest.

The fair value was determined by valuing the estimated volumes at the point of harvest considering the current market prices in view of the volume estimates. The assumptions used were as follows:

- i. Discounted cash flow forecast wood volume at the point of harvest, considering the current market prices, net of realizable planting costs and the capital costs of land used in planting (brought to present value) at the discount rate of 10.17% p.a. at June 30, 2016 and 10.17% p.a December 31, 2015. The discount rate used in cash flow corresponds to the weighted average cost of Duratex S.A., which is reviewed annually by the Management.
- ii. Prices prices in R\$/cubic meter through current market prices, disclosed by specialized companies operating in regions and offering products similar to those of Duratex, in addition to the prices set in transactions with third parties, also in active markets.
- iii. Differentiation harvest volumes separated and valued according to (a) species (pine and eucalyptus), (b) region, (c) purpose (saw and process).
- iv. Volumes estimates of volumes to be harvested (sixth year for eucalyptus and 12th year for pine), based on the projected average productivity for each region and species. The average productivity may vary based on age, cropping, climate conditions, quality of seedlings, fires and other natural risks. In relation to formed forests, the current wood volumes are used. Rotating inventory is taken from the second year of life of forests, and their its effects are included in the financial statements.
- v. Regularity expectations regarding future wood prices and volumes reviewed at least every quarter, or when the rotational physical inventory is concluded.

b) Composition of balances

The biological asset balances are composed of the costs of forest planting and the difference between the fair value and the planting costs, as shown below:

	06/30/2016	12/31/2015
Cost of formation of biological assets	934	895
Difference between cost and fair value	574	547
Fair value of biological assets	1,508	1,442

Forests are free from any liens or guarantees to third parties, including financial institutions. In addition, there are no forests for which legal title is restricted.

c) Changes

The changes in the accounting balances from the beginning of the period are as follows:

	06/30/2016	12/31/2015
Opening balance	1,442	1,355
Variations in fair value		
Volume price	76	124
Depletion	(49)	(146)
Variations in historical value		
Formation	81	204
Depletion	(42)	(95)
Closing balance	1,508	1,442
	06/30/2016	12/31/2015
Effects of variations in the fair value of biological assets	27	(22)
Variations in fair value	76	124
Depletion of fair value	(49)	(146)

NOTE 12 - INCOME TAX AND SOCIAL CONTRIBUTION

ITAÚSA and each of its subsidiaries file separate corporate income tax returns for each fiscal year. Income tax in Brazil comprises income tax and social contribution on net income, which is a tax on income additional to income tax.

a) Composition of income tax and social contribution expense

The amounts recorded as income tax and social contribution expense in the consolidated financial statements reconcile with the statutory rates, as follows:

Current income tax and social contribution	04/01 to 06/30/2016	01/01 to 06/30/2016	04/01 to 06/30/2015	01/01 to 06/30/2015
Income before income tax and social contribution	2,182	4,124	2,019	3,959
Charges (income tax and social contribution) at the current rates	(742)	(1,402)	(686)	(1,346)
Increase/decrease in income tax and social contribution charges arising from:				
(Additions) / exclusions	791	1,458	558	1,252
Share of comprehensive income of associates and joint ventures	759	1,485	692	1,377
Income from foreign investments	1	(1)	1	-
Interest on capital	32	(23)	7	10
Reversal of deferred tax assets	-	-	(142)	(142)
Other	(1)	(3)	-	7
Total income tax and social contribution	49	56	(128)	(94)

b) Deferred income tax and social contribution

I - The balance and changes in deferred income tax and social contribution are as follows:

	12/31/2014	Realization/ reversal	Increase	12/31/2015
Deferred tax assets				
Tax losses and social contribution losses carried forward	369	(49)	183	503
Allowance for loan losses	6	-	2	8
Adjustment to market value - securities and derivative financial instruments	3	-	-	3
Goodwill on purchases of investments	142	(142)	-	-
Provision for contingent liabilities	189	(13)	72	248
Other	35	(16)	35	54
Total deferred tax assets	744	(220)	292	816
Deferred tax liabilities				
Revaluation reserve	(54)	3	-	(51)
Present value of financing	(5)	-	-	(5)
Swap results	(44)	-	(85)	(129)
Depreciation	(105)	96	(1)	(10)
Pension plans	(4)	1	(2)	(5)
Sales of property	(4)	2	-	(2)
Other liabilities	(31)	3	(22)	(50)
Adjustments: CPCs / IFRS	(376)	17	-	(359)
Total deferred tax liabilities	(623)	122	(110)	(611)
Deferred tax assets, net	121	(98)	182	205

	12/31/2015	Realization/ reversal	Increase	06/30/2016
Deferred tax assets				
Tax losses and social contribution loss carried forward	503	(64)	14	453
Allowance for loan losses	8	-	2	10
Adjustments to market value - securities and derivative financial instruments	3	-	-	3
Provision for contingent liabilities	248	(4)	37	281
Provision for interest on capital	-	-	96	96
Other	54	(9)	5	50
Total deferred tax assets	816	(77)	154	893
Deferred tax liabilities				
Revaluation reserve	(51)	1	-	(50)
Present value of financing	(5)	-	-	(5)
Swap results	(129)	94	-	(35)
Depreciation	(10)	10	-	-
Pension plans	(5)	1	-	(4)
Sales of property	(2)	-	-	(2)
Other liabilities	(50)	6	(1)	(45)
Adjustments: CPCs / IFRS	(359)	-	(3)	(362)
Total deferred tax liabilities	(611)	112	(4)	(503)
Deferred tax assets, net	205	35	150	390

II- The estimated realization and the present value of the deferred income tax and social contribution at June 30, 2016, in accordance with the expected generation of future taxable income, based on the history of profitability and technical feasibility studies, were as follows:

	06/30/2016	12/31/2015
Deferred tax assets	893	816
Deferred tax assets to be recovered within 12 months	130	55
Deferred tax assets to be recovered after 12 months	763	761
Deferred tax liabilities	(503)	(611)
Deferred tax liabilities to be recovered after 12 months	(503)	(611)
Deferred tax assets, net	390	205

NOTE 13 - LOANS AND FINANCING

_ (1)			06/30	/2016	12/31	/2015
Type ⁽¹⁾	Charges	Guarantees	Current	Non Current	Current	Non Current
Duratex						
BNDES	TJLP + 2.2 % p.a.	Surety - Itaúsa	35	2	64	
BNDES	TJLP + 2.7 % p.a.	Guarantee - Cia Ligna de Investimentos	-	1	-	
BNDES	TJLP + 2.8 % p.a.	Surety - 70% Itaúsa and 30% natural person	65	116	64	14
BNDES	4.6 % p.a.	Surety - 70% Itaúsa and 30% natural person	5	3	5	7
BNDES	SELIC + 2.16 % p.a.	Surety - 70% Itaúsa and 30% natural person	1	1	1	2
FINAME	TJLP + 2.3 % p.a./ Fixed 6 % p.a.	Chattel Mortgage and Promissory Notes	9	41	8	43
FINAME	6.0 % p.a.	Chattel Mortgage and Guarantee	1	4	-	(
FUNDIEST	30 % IGP-M per month	Guarantee - Cia Ligna de Investimentos	24	87	20	9
FUNDOPEM	IPCA + 3 % p.a.	Surety - 70% Itaúsa and 30% natural person	3	47	2	3
PROINVEST / PRO FLORESTA	IGP-M + 4 % p.a./IPCA + 6 % p.a.	Guarantee - Cia Ligna and Mortgage of Assets	1	1	4	
EXPORT CREDIT with swap	8.0 % p.a.	-	1	58	1	50
EXPORT CREDIT	104.8 % to 107,5 % of CDI	-	14	667	14	64
DISCOUNT NPR	8.75% p.a	-	19	-	20	-
Total local currency			178	1,028	203	1,04
BNDES	Basket of currencies + 2.2 % p.a.	Surety - Itaúsa	7	-	14	
BNDES	US\$ + LIBOR + 1.6 % p.a.	Surety - Itaúsa	2	-	2	
BNDES	US\$ + LIBOR + 2.1 % p.a.	Surety - 70% Itaúsa and 30% natural person	1	-	1	-
ACC	US\$ + 3.8 % p.a.	Promissory Note	33	-	-	-
RESOLUTION 4131 with Swap	US\$ + Libor + 1.35 % to 1.50 % p.a.	Promissory Note	59	180	110	180
RESOLUTION 4131 with Swap	US\$ + 2.11 % to 3.66 % p.a.	Promissory Note	211	517	6	723
Total foreign currency	,	•	313	697	133	905
Total Duratex			491	1,725	336	1,950
Duratex - Subsidiaries						
BNDES	3.5 to 5.5 % p.a.	Surety - 70% Itaúsa and 30% natural person	1	27	1	27
BNDES	TJLP + 2.8 % p.a.	Surety - 70% Itaúsa and 30% natural person	3	52	3	53
FINAME	Fixed 5.6 % to 9 % p.a.	Chattel Mortgage and Promissory Note	1	6	1	3
EXPORT CREDIT NOTE	104.9% of CDI	Surety - Duratex S.A.	7	141	7	141
RURAL CREDIT NOTE with swap	11.5 % p.a.	Surety - Duratex S.A.	135	-	127	-
CRA (2)	98 % of CDI	Guarantee - Duratex S.A.	20	665	-	-
Total local currency			167	891	139	224
SANTADER-HERMES	4.59 % p.a.	Insurance (95%)	11	-	3	5
CII	LIBOR + 3.95 % p.a.	Pledge and Mortgage of Equipment	3	2	2	5
DEG/CII	5.4 % p.a.	Pledge and Mortgage of Equipment	9	7	10	11
LEASING	DTF + 2.0 %	Promissory Note	-	1	-	2
Total foreign currency	511 1 2.0 /0	1 Tollisoory Prote	23	10	15	23
Total Duratex subsidiaries			190	901	154	247
Elekeiroz						
BNDES	TJLP + 1.72 to 4.32 % p.a.	Surety - Itaúsa	20	38	23	46
BNDES	IPCA + 1.96 to 2.26 % p.a.	Surety - Itaúsa	3	8	-	6
BNDES	3.0 to 6.0 % p.a.	Surety - Itaúsa	1	2	2	3
FINEP	3.5% p.a.	Surety - Itaúsa	2	8	2	10
CREDIT ASSIGNMENT	16.52 % p.a.	-	18		23	_
NCE SAFRA	CDI + 2.67 to 3.29 % p.a.	_	10	_	40	_
NCE BRASIL	CDI + 1.32 % p.a.	_	8		-	_
VENDOR	ODI + 1.52 % p.a.		-		2	
BNB	11.18 % p.a.	Surety - Itaúsa	-	28	2	-
	11.18 % p.a.	Surety - Itausa	-		- 00	-
Total local currency	E	0 4 11 7	62	84	92	65
BNDES	Exchange variation + 2.03 to 2.16 % p.a.	Surety - Itaúsa	5	7	7	12
FOREIGN EXCHANGE DISCOUNT	4.60 % p.a.	-	5	-	-	-
PREPAYMENT EXPORT with swap	CDI + 5.22 % p.a.	-	17	-	20	-
Total foreign currency			27	7	27	12
Total Elekeiroz			89	91	119	77
Itautec BNDES	T II D + 1 1 % p 2	Ranking Guarantoo	1		1	
	TJLP + 1.1 % p.a.	Banking Guarantee	1	-		-
BNDES	TJLP + 3.1 % p.a.	Banking Guarantee	-	-	1	-
BNDES	5.6 % p.a.	Banking Guarantee	-	-	1	-
FINEP	4.0 % p.a.	Surety- Itaúsa	15	11	15	19
BB 4131	105.6 % of CDI	-	-	-	11	-
ALFA CG	110.65% of CDI	-	-	-	30	-
Total local currency			16	11	59	19
Total Itautec			16	11	59	19
			786	2,728	668	2,29

⁽¹⁾ Certain loans and financing (identified in the table above as "with Swap") were designated at fair value through profit or loss.

(2) On April 1, 2016, the subsidiary Duratex Florestal Ltda., received R\$ 675 related to the assignment of a contract of purchase and sale of timber, existing between it and Duratex S.A. This contract was used as ballast for Agribusiness Receivables Certificates issued, issued by Ourinvest Securitizadora S.A. In this regard were issued 675,000 certificates unit value equal to R\$ 1,000.00 and that adds up to the amount received. The maturity of these certificates is 6 years with payment "bullet" principal and interest semi-annually.

Maturities	06/30/2016	12/31/2015
2017	236	552
2018	507	483
2019	761	732
2020	440	423
2021	80	79
2022	687	10
2023	8	7
Others	9	7
Total	2,728	2,293

NOTE 14 - DEBENTURES

On February 8, 2012, the first private issuance of debentures was approved by Duratex, with a floating guarantee, convertible into common shares issued by Duratex, through private subscription, at a total amount of R\$ 100, remunerated at IPCA + 6% p.a. paid annually on January 15 of each year, and maturing on January 15, 2017. The proceeds of this issue were allocated to as follows:

- a) A fixed investment, at the company's industrial unit in Itapetininga SP, in a new production line for the manufacture of medium density reconstituted wood fiber panels ("MDF"), a new low-pressure coating line, and a new low-pressure line for the impregnation of laminated paper;
- b) The acquisition by the company of locally manufactured machinery and equipment needed for (a).

	06/30/2016				12/31/2015	
	Current	Non-current	Total	Current	Non-current	Total
Debentures - Duratex	139	-	139	7	130	137

NOTE 15 – CONTINGENT ASSETS AND LIABILITIES

ITAÚSA and its subsidiaries record provision for tax, labor and civil contingencies in the ordinary course of business.

The respective provision is recognized based on the probability of loss as assessed by the legal advisors of the group.

Relying on the opinion of legal advisors, Management believes that the provision for contingencies recognized is sufficient to cover any loss that may possibly be incurred in any legal action or administrative proceedings.

a) Contingent assets

ITAÚSA and its subsidiaries are discussing in court the refund of taxes e contributions, and they are also a part in civil proceedings in which they have rights receivable or expected rights.

The table below shows the main lawsuits in which, based on the opinion of the legal advisors, a favorable outcome to the company is considered probable, and the amounts related to these lawsuits that are not recognized in the financial statements.

	06/30/2016	12/31/2015
Tax lawsuits		
IPI bonus credit from 1960 to 1985	130	135
Monetary adjustment of credits from Eletrobrás	14	13
Recovery of ILL paid with dividends distributed between 1989 and 1992	13	14
INSS - SAT, change in rural rate, transportation voucher and health insurance	46	33
Integration program tax on revenue ("PIS") and social security funding tax on revenue ("COFINS")	4	4
Offsetting of PIS Decree-Laws 2445 and 2449, of 1988	18	18
Other	9	9
Civil lawsuits		
Collection/execution of out-of-court instruments	14	13
Other	3	3
Total	251	242

b) Provision

- Tax: Provisions is equivalent to the principal amounts of taxes involved in tax, administrative or judicial proceedings, subject to tax assessment notices, plus interest and, when applicable, fines and charges. The amount is accrued when it involves a legal liability, regardless of the likelihood of loss that is, whether an outcome favorable to the institution is dependent upon the recognition of the unconstitutionality of the applicable law in force. In other cases, the provision is recognized whenever the likelihood of loss is probable.
- Labor: Relates to claims in relation to alleged labor rights deriving from overtime, occupational disease, salary equivalence, and involving subsidiary liability.
- Civil: Civil lawsuits mainly refer to pain and suffering and property damage.

Following the movement of provision and balances of the judicial deposits:

	Tax	Labor	Civil	Total
Balance at 12/31/2014	484	76	19	579
Monetary adjustment	56	18	2	76
Increase	148	37	1	186
Reversal	(18)	(25)	(4)	(47)
Payments	(6)	(25)	(1)	(32)
Acquisition DuchaCorona	-	6	3	9
Balance at 12/31/2015	664	87	20	771
Escrow deposits	(14)	(14)	-	(28)
Balance at 12/31/2015 after the offset of escrow deposits	650	73	20	743
	Tax	Labor	Civil	Total
Balance at 12/31/2015	664	87	20	771
Monetary adjustment	41	9	2	52
Increase	68	14	2	84
Reversal	(2)	(4)	(2)	(8)
Payments	-	(13)	(1)	(14)

771

(28)

743

21

21

93

(15)

78

885

(43)

842

The main discussions related to tax provision are as follows:

Balance at 06/30/2016 after the offset of escrow deposits

• PIS and COFINS – calculation basis – R\$ 667: the right to calculate and pay contributions to PIS and COFINS without including the amounts received as interest on capital in the calculation is under discussion.

c) Contingent liabilities

Balance at 06/30/2016

Escrow deposits

ITAÚSA and its subsidiaries are involved in tax, civil and labor lawsuits, which, in the opinion of their legal advisors, present possible losses and for which provision is recognized.

At June 30, 2016, these lawsuits totaled R\$ 922 for tax lawsuits, R\$ 38 for labor claims and R\$ 7 for civil lawsuits.

The main disputes in tax lawsuits that have a probability of possible loss are related to the following topics:

- Income tax withheld at source, income tax, social contribution, PIS and COFINS request for offset denied R\$ 435: cases in which the liquidity and certainty of offsetting credits are being discussed;
- Taxation of revaluation reserve R\$ 254: discussion related to taxation of revaluation reserve in corporate spin-off operations carried out in the period from 2006–2009;

- PIS and COFINS disallowance of credits R\$ 83: the restriction regarding the right to credits in connection with certain inputs related to these contributions is being disputed;
- Levying of tax on circulation of goods and services (ICMS) credits R\$ 18: discussion regarding the levying, recognition and use of ICMS credits
- Differences in accessory obligations R\$ 18: there is a discussion regarding possible differences within the information included in the accessory obligations;
- Income tax and social contribution profit made available abroad R\$ 13: discussion of the calculation basis for the levying of these taxes on profits earned abroad.

NOTE 16 – ITAÚSA STOCKHOLDERS' EQUITY

a) Capital

At the Annual and Extraordinary Stockholders' Meeting held on April 29, 2016, the following proposals submitted by the Board of Directors were approved:

- cancellation of 4,155,240 book-entry shares of own issue in treasury, of which 2,155,240 are common shares and 2,000,000 are preferred shares, with no capital reduction, through the absorption of R\$ 33 from Statutory Reserves.
- Capital increase by R\$ 4,080, through capitalization of amounts recorded in Revenue Reserves, of which R\$ 580 from Legal Reserve, R\$ 285 from Reserve for dividends equalization, R\$ 1,724 from Reserve for working capital increase, and R\$ 1,491 from increase in capital of investees;
- Issue of 675,464,328 new book-entry shares, with no par value, of which 259,539,186 are common and 415,925,142 are preferred shares, assigned to stockholders free of charge as bonus shares, in the proportion of one (1) new share for each ten (10) shares of the same type held at the end of April 29, 2016;
- Increase in the authorized capital limit in the same proportion to the bonus shares provided for in the aforementioned item, to 12,000,000,000 from 9,075,000,000 book-entry shares, with no par value, of which up to 4,000,000,000 are common and up to 8,000,000,000 are preferred shares.

After these events, the Company's capital was increased to R\$ 36,405, represented by 7,430,107,624 book-entry shares, with no par value, of which 2,854,931,054 are common and 4,575,176,570 are preferred shares without voting rights, but with the following advantages:

- Priority receipt of a non-cumulative annual minimum dividend of R\$ 0.01 per share;
- The right, during a possible disposal of control, to be included in the public offering of shares, so as to be entitled to a price equal to 80% of the amount paid for a share with voting rights, which is part of the controlling stake, and dividends equal to those of the common shares.

The table below shows the breakdown of and changes in shares of paid-in capital and the reconciliation of the balances at June 30, 2016 and December 31, 2015:

		Number		Amount
	Common	Preferred	Total	Amount
Shares outstanding at 12/31/2014	2,344,705,507	3,755,390,279	6,100,095,786	27,025
Changes in shares of paid-in capital from 01/01 to 12/31/2015	245,123,401	403,541,149	648,664,550	5,300
Capital increase based on capitalization of revenue reserves	-	-	-	5,000
Cancellation of treasury stock	(8,227,800)	(2,320,000)	(10,547,800)	-
10% bonus shares	236,140,646	378,295,584	614,436,230	-
Subscription of shares	17,210,555	27,565,565	44,776,120	300
Shares of capital stock at 12/31/2015	2,597,547,108	4,161,251,428	6,758,798,536	32,325
Residents in Brazil	2,596,527,796	2,755,241,873	5,351,769,669	25,596
Residents abroad	1,019,312	1,406,009,555	1,407,028,867	6,729
Treasury shares at 12/31/2015	(2,155,240)	(2,000,000)	(4,155,240)	-
Treasury shares at 12/31/2014	(7,718,200)	(2,320,000)	(10,038,200)	-
Shares purchased	(2,635,200)	(2,000,000)	(4,635,200)	-
10% bonus shares	(29,640)	-	(29,640)	-
Cancellation of treasury stock	8,227,800	2,320,000	10,547,800	-
Shares outstanding at 12/31/2015	2,595,391,868	4,159,251,428	6,754,643,296	32,325
Changes in shares of paid-in capital from 01/01 to 06/30/2016	257,383,946	413,925,142	671,309,088	4,080
Capital increase based on capitalization of revenue reserves	-	-	-	4,080
Cancellation of treasury stock	(2,155,240)	(2,000,000)	(4,155,240)	-
10% bonus shares	259,539,186	415,925,142	675,464,328	-
Shares of capital stock at 06/30/2016	2,854,931,054	4,575,176,570	7,430,107,624	36,405
Residents in Brazil	2,854,134,619	2,820,649,105	5,674,783,724	27,805
Residents abroad	796,435	1,754,527,465	1,755,323,900	8,600
Treasury shares at 06/30/2016	-	-	-	-
Treasury shares at 12/31/2015	(2,155,240)	(2,000,000)	(4,155,240)	-
Cancellation of treasury stock	2,155,240	2,000,000	4,155,240	-
Shares outstanding at 06/30/2016	2,854,931,054	4,575,176,570	7,430,107,624	36,405

b) Dividends

Stockholders are entitled to a mandatory minimum dividend of not less than 25% of the adjusted net income pursuant to the provisions of the Brazilian Corporate Law. Both common and preferred shares participate equally in the dividend, after the common shares have received dividends equal to the minimum priority dividend of R\$ 0.01 per share to be paid on preferred shares. The minimum dividend may be paid in four or more installments, at least quarterly or at shorter intervals.

The calculation of the quarterly advance of the mandatory minimum dividend is based on the share position on the last day of the prior month, with payment being made on the first business day of the subsequent month, amounting to R\$ 0.015 per share.

I. Calculation

Net income	4,199	
(-) Legal reserve	(210)	
Dividend calculation basis	3,989	
Mandatory minimum dividend	997	25.00%

II. Provision for interest on capital and dividends

	Gross	WTS	Net
Provided for	1,134	(137)	997
Dividends	222	-	222
One quarterly installment of R\$ 0.015 per share paid on 07/01/2016	111	-	111
One quarterly installment of R\$ 0.015 per share to be paid on 10/03/2016	111	-	111
Interest on capital to be declared (2)	912	(137)	775
One installment of R\$ 0.0790 per share to be paid on 08/25/2016	585	(88)	497
Supplementary of R\$ 0.0441 per share to be declared	327	(49)	278
Total at 06/30/2016 - R\$ 0.1347 net per share	1,134	(137)	997
Total at 06/30/2015 - R\$ 0.1213 net per share (1)	1,025	(123)	902

⁽¹⁾ For comparative purposes, we considered bonuses.

c) Appropriated reserves

Legal reserve

The legal reserve is recognized at 5% of the net income for each year, pursuant to Article 193 of Law No. 6,404/76, amended by Law No.11,638/07 and Law No.11,941/09, up to the limit of 20% of capital.

Statutory reserves

These reserves are recognized with the aim of:

- Dividend equalization with the purpose of guaranteeing funds for the payment of dividends, including interest on capital or advances thereon, to maintain the flow of the stockholders' compensation;
- Increasing working capital, guaranteeing funds for the company's operations; and
- Increasing the capital of investees, to guarantee the preemptive rights of subscription to the capital increases of investees.

⁽²⁾ Considers the acquisition, on July 14, 2016, of 26,819,000 common shares to be held in treasury.

	06/30/2016	12/31/2015
Revenue reserves	10,763	12,654
Legal	753	1,123
Statutory	10,010	11,531
Dividend equalization	6,310	5,291
Working capital increases	1,583	2,770
Increases in the capital of investees	2,117	2,752
Proposal for distribution of additional dividends	-	718
Other reserves	623	687
Total reserves at parent company	11,386	13,341

	Revenue	reserves	Other	Total reserves	
	Legal reserve	Statutory reserves	Other reserves		
Balance at 12/31/2015	1,123	11,531	687	13,341	
Recognition of reserves	210	2,855	-	3,065	
Cancellation of treasury stock	-	(33)	-	(33)	
Increase in capital based on reserves	(580)	(3,500)	-	(4,080)	
Dividend amount in addition to the minimum mandatory dividend for prior years	-	(718)	-	(718)	
Transactions with subsidiaries and jointly controlled companies	-	(125)	(64)	(189)	
Balance at 06/30/2016	753	10,010	623	11,386	

d) Unappropriated reserves

This refers to the balance of profit remaining after the distribution of dividends and appropriations to the legal reserve. This reserve is recognized after a resolution of the Board of Directors, at the Annual Stockholders' Meeting, in the year subsequent to that for which the financial statements are issued.

NOTE 17 - SHARE-BASED PAYMENTS

Stock option plan of subsidiaries

a) Duratex S.A.

As set forth in the bylaws, Duratex S.A. has a stock option plan, the purpose of which is to integrate its executives into the company's development process in the medium and long term, providing them with the option of benefiting from the value that their work and dedication add to Duratex's capital stock.

The options will entitle their holders to subscribe to the common shares of Duratex, subject to the conditions established in the plan.

The rules and operating procedures related to the plan will be proposed by the Personnel Committee, appointed by the company's Board of Directors. This committee will periodically submit proposals regarding the application of the plan to the approval of the Board of Directors.

Options may only be granted in years in which there are sufficient profits to distribute mandatory dividends to stockholders. The total number of options to be granted during each year will not exceed the limit of 0.5% of the total shares held by Duratex that the controlling and non-controlling interest holders own on the date of that year-end balance sheet.

The exercise price to be paid to Duratex is established by the Personnel Committee at the option granting date. The exercise price will be calculated by the Personnel Committee based on the average prices of Duratex's common shares at the BM&FBOVESPA trading sessions, over a period of at least five and at most 90 trading sessions prior to the option issue date; at the discretion of that committee, which will also decide on the positive or negative adjustment of up to 30%. The established prices will be adjusted up to the month prior to the exercise of the option at the IGP-M or, in its absence, using an index established by the Personnel Committee.

Assumptions	2006	2007	2008	2009	2010	2011	2012	2013	2014	2016
Total stock options granted	2,659,180	2,787,050	2,678,901	2,517,951	1,333,914	1,875,322	1,315,360	1,561,061	1,966,869	1,437,919
Exercise price at the grant date	11.16	11.82	15.34	9.86	16.33	13.02	10.21	14.45	11.44	5.74
Fair value at the grant date	9.79	8.88	7.26	3.98	7.04	5.11	5.69	6.54	4.48	4.0
Exercise deadline	10 years	10 years	10 years	8 years	8 years	8.5 years	8.8 years	8.9 years	8.1 years	8.9 years
Vesting period	1.5 years	1.5 years	1.5 years	3 years	3 years	3.5 years	3.8 years	3.9 years	3.1 years	3.9 years

To determine this value	e the following	economic assumi	ntions were adopted
To determine this valu	e, the following	economic assum	piloris were adopted

	2006	2007	2008	2009	2010	2011	2012	2013	2014	2016
Volatility of share price	34.80%	36.60%	36.60%	46.20%	38.50%	32.81%	37.91%	34.13%	28.41%	39.82%
Dividend yield	2.00%	2.00%	2.00%	2.00%	2.00%	2.00%	2.00%	2.00%	2.00%	2.00%
Risk-free return rate (1)	8.90%	7.60%	7.20%	6.20%	7.10%	5.59%	4.38%	3.58%	6.39%	6.95%
Effective exercise rate	96.63%	96.63%	96.63%	96.63%	96.63%	96.63%	96.63%	96.63%	96.63%	96.63%

(1) IGP-M coupon

The Company carries out the settlement of this benefit by delivering its own shares held in treasury up to the date of effective exercise of the options by the executives.

Granting	Granted	Maturity	Exercise	Granting	To be ex	ercised	Option	Total amount		Periods		Other
date	number	date	deadline	price	Dec/15	Jun/16	price	Total amount	2007 to 2014	2015	2016	periods
02/08/2006	2,659,180	06/30/2007	to 12/31/2016	11.16	59,113	31,402	9.79	1	1	-	-	-
01/31/2007	2,787,034	06/30/2008	to 12/31/2017	11.82	1,469,581	1,294,078	8.88	25	25	-	-	-
02/13/2008	2,678,887	06/30/2009	to 12/31/2018	15.34	1,543,474	1,367,971	7.26	19	19	-	-	-
06/30/2009	2,517,937	06/30/2012	to 12/31/2017	9.86	867,236	839,525	3.98	9	9	-	-	-
04/14/2010	1,333,914	12/31/2013	to 12/31/2018	16.33	1,471,579	814,165	7.04	9	9	-	-	-
06/29/2011	1,875,322	12/31/2014	to 12/31/2019	13.02	2,014,061	1,549,288	5.11	9	9	-	-	-
04/09/2012	1,290,994	12/31/2015	to 12/31/2020	10.21	1,010,991	791,889	5.69	6	5	1	-	-
04/17/2013	1,561,061	12/31/2016	to 12/31/2021	14.45	1,648,699	1,229,733	6.54	9	5	3	1	1
02/11/2014	1,966,869	12/31/2017	to 12/31/2022	11.44	2,154,616	2,144,813	4.48	9	2	2	1	3
03/09/2016	1,002,550	12/31/2019	to 12/31/2024	5.74	-	1,002,550	4.00	8	-	-	1	8
Sum	19,673,748				12,239,350	11,065,414		104	84	6	3	12
Exercise effe	ctiveness							96.63%	96.63%	96.63%	96.63%	96.63%
Computed va	lue							101	81 (1)	6 (2)	3 (3)	12 (4)

⁽¹⁾ Amount charged to income from 2007 to 2014.

At June 30, 2016, Duratex S.A. had 2,485,759 treasury shares, which might be used in a possible option exercise.

b) Itautec S.A.

The company had a stock option plan up to 2006, the purpose of which was to integrate its executives into the company's development process in the medium and long term, by providing them with the option of benefiting from the value that their work and dedication added to the company's shares.

This plan was managed by a committee and the options granted were approved by the Board of Directors. At present, it is subject to study and review by the Board of Directors. The participants of the plan were chosen at the sole discretion of the committee, from among the company's executives.

The price established for the granting of stock options was based on the average quotation of the company's shares in BM&FBOVESPA trading sessions, comprising a period of at least one month and at most 12 months prior to the option issue date.

At the discretion of the committee, a positive or negative adjustment of up to 50% of the average price was made. The assumptions used in the fair value of options, based on the binominal model, were as follow:

⁽²⁾ Amount charged to income in 2015.

⁽³⁾ Amount charged to income in the first semester 2016.

⁽⁴⁾ Value charged to income in other periods.

Assumptions

Grant date	2006 Plan
Number of shares granted (i) (ii)	173,333
Price of share as at the grant date (in reais - R\$) (ii)	45.60
Exercise price (in reais - R\$) (ii)	36.45
Fair value of the option (in reais - R\$) (ii)	32.88
Vesting period	06/30/2007
Exercise deadline	12/31/2016
Volatility	65%
Dividends (dividend yield)	2.7%
Risk-free return rate	13.7%

⁽i) Deducting cancellations;

Volatility comprises the period of the last three years up to the grant date of each plan.

No stock option has been exercised so far and there has been no variation in the number of shares of the plans described above in the period presented .

On June 30, 2016, the market price of the shares was R\$ 15.13 (R\$ 15.00 at December 31, 2015) per share.

c) Elekeiroz S.A.

Stock option plan

With the purpose of integrating the managers and employees into the company's development process in the medium and long term, the Extraordinary Stockholders' Meeting held on July 31, 2003 resolved to adopt a stock option plan, providing to directors the option of benefiting from the value that their work and dedication may add to the company's capital. Up to the closing of these financial statements. No grants have been made under this plan, that would produce effects that would have to be recognised in the accounting records.

⁽ii) Considering the reverse split, at the rate of 15 shares for one, carried out in October 2006.

NOTE 18 - SALES OF PRODUCTS AND SERVICES

	04/01 to 06/30/2016	01/01 to 06/30/2016	04/01 to 06/30/2015	01/01 to 06/30/2015
Gross revenue from sales of products and services	1,509	2,899	1,480	3,031
Domestic market	1,271	2,444	1,305	2,694
Foreign market	238	455	175	337
Taxes and contributions on sales	(308)	(589)	(310)	(641)
Net revenue from sales of products and services	1,201	2,310	1,170	2,390

NOTE 19 - EXPENSES, BY NATURE

	04/01 to 06/30/2016	01/01 to 06/30/2016	04/01 to 06/30/2015	01/01 to 06/30/2015
Variation in fair value of biological assets	40	76	32	77
Variations in the inventories of finished products and work in process	97	175	152	250
Raw materials and consumption materials	(689)	(1,358)	(689)	(1,388)
Remuneration, charges and benefits to employees	(237)	(468)	(224)	(446)
Depreciation, amortization and depletion	(144)	(284)	(155)	(307)
Transport expenses	(83)	(158)	(75)	(146)
Advertising expenses	(46)	(67)	(44)	(71)
Other expenses	(87)	(190)	(114)	(225)
Total	(1,149)	(2,274)	(1,117)	(2,256)

The expenses by nature described above represent the following captions of the statement of income:

	04/01 to 06/30/2016	01/01 to 06/30/2016	04/01 to 06/30/2015	01/01 to 06/30/2015
Cost of products and services	(919)	(1,819)	(900)	(1,816)
Sales expenses	(166)	(309)	(154)	(307)
General and administrative expenses	(64)	(146)	(63)	(133)
Total	(1,149)	(2,274)	(1,117)	(2,256)

NOTE 20 - OTHER (LOSSES)/GAINS, NET

	04/01 to 06/30/2016	01/01 to 06/30/2016	04/01 to 06/30/2015	01/01 to 06/30/2015
Provision for contingencies - reversal	(5)	(17)	2	3
Write-off of surplus of pension plan	(3)	(4)	-	-
Amortization of intangible assets	(8)	(16)	(6)	(13)
Options granted and recognized	(3)	(5)	(4)	(8)
Losses on sales of other investments and fixed assets	3	10	4	14
PIS and COFINS credits on acquisitions of raw materials	4	7	7	12
Rental revenue	2	5	2	3
Gain from a bargain purchase (*)	4	4	-	-
Other	-	(7)	(4)	-
Total	(6)	(23)	1	11

^(*) Refers to gain from a bargain purchase on acquisition, by Elekeiroz S.A., of 50% of the company Nexoleum Bioderivados S.A., in May 2016

NOTE 21 - FINANCIAL RESULT

	04/01 to 06/30/2016	01/01 to 06/30/2016	04/01 to 06/30/2015	01/01 to 06/30/2015
Financial income				
Remuneration on financial investments	85	154	63	124
Foreign exchange variations	(1)	2	8	35
Indexation adjustment	12	28	7	16
Interest and discount obtained	4	7	16	31
Other	2	4	3	4
Total	102	195	97	210
Financial expenses				
Charges on financing	25	79	(39)	(273)
Foreign exchange variations	(5)	(13)	(8)	(37)
Indexation adjustment	(22)	(47)	(19)	(33)
Derivatives	(139)	(285)	(55)	98
Bank charges	(2)	(5)	(2)	(4)
Other	(13)	(16)	(6)	(17)
Total	(156)	(287)	(129)	(266)
Total financial result	(54)	(92)	(32)	(56)

NOTE 22 - EARNINGS PER SHARE

The basic and diluted earnings per share were computed pursuant to the table below for the years indicated.

The basic earnings per share are computed by dividing the net income attributable to the stockholders of ITAÚSA by the average number of shares for the year, and by excluding the number of shares purchased and held as treasury shares.

Diluted earnings per share are computed in a similar way, but with the adjustment made to the denominator when assuming the conversion of all shares that may dilute earnings.

Net income attributable to owners of the parent company	04/01 to 06/30/2016	01/01 to 06/30/2016	04/01 to 06/30/2015	01/01 to 06/30/2015
Net income	2,231	4,199	1,866	3,796
Minimum non-cumulative dividend on preferred shares in accordance with bylaws	(46)	(46)	(46)	(46)
Subtotal	2,185	4,153	1,820	3,750
Retained earnings to be distributed to common equity owners in an amount per share				
equal to the minimum dividend payable to preferred equity owners	(29)	(29)	(29)	(28)
Subtotal	2,156	4,124	1,791	3,722
Retained earnings to be distributed to common and preferred equity owners on a pro-rata basis				
To common equity owners	828	1,585	688	1,430
To preferred equity owners	1,328	2,539	1,103	2,292
Total net income available to common equity owners	857	1,614	717	1,458
Total net income available to preferred equity owners	1,374	2,585	1,149	2,338
Weighted average number of shares outstanding				
Common shares	2,854,931,054	2,854,931,054	2,856,643,681	2,847,155,948
Preferred shares	4,575,176,570	4,575,176,570	4,577,376,571	4,560,827,004
Earnings per share – basic and diluted - R\$				
Common shares	0.30	0.57	0.25	0.51
Preferred shares	0.30	0.57	0.25	0.51

The impact from the dilution of earnings per share is lower than R\$ 0.01.

NOTE 23 – BUSINESS COMBINATIONS

In May 2010, Bank of America Corporation sold its interest in the capital of Itaú Unibanco Holding. Preferred shares were traded in the market and common shares were purchased by ITAÚSA, which increased its direct and indirect interest in the capital of Itaú Unibanco Holding from 35.46% to 36.57%.

June 30, 2010, was determined as the date for the application of the acquisition method set forth in CPC 15 / IFRS 3 – "Business Combinations". The application of the acquisition method involved the recognition and measurement of identifiable assets acquired, liabilities assumed and any non-controlling interest in the acquiree, and the recognition and measurement of goodwill or gains arising from a bargain purchase.

On the purchase date, ITAÚSA recorded goodwill of R\$ 809, include:

- (i) Identifiable assets acquired, liabilities assumed and any non-controlling interest in the acquiree;
- (ii) The consideration for the control of the purchased company; and
- (iii) Goodwill or gains arising from a bargain purchase.

The table below shows the balance of identifiable assets and liabilities and the amount of goodwill computed proportionally to the acquisition of 1.22%:

	12/31/2015	Amortization/ Realization	06/30/2016
Intangible assets subject to amortization			
Customer relationships	32	(3)	29
Exclusive access to retail customers and real estate brokers	55	(10)	45
Others	1	-	1
Total intangible assets subject to amortization (I)	88	(13)	75
Intangible assets not subject to amortization			
Hipercard brand	2	-	2
Itaú brand	65	-	65
Total intangible assets not subject to amortization (II)	67	-	67
Total allocated to intangible assets (III = I + II)	155	(13)	142
Deferred tax liability (IV)	(62)	5	(57)
Total goodwill allocated (V = III + IV)	93	(8)	85
Goodwill	437	-	437

Identifiable intangible assets subject to amortization are recorded in income for a period of two to 16 years, according to the useful life defined based on the expected future economic benefits generated by the asset.

Intangible assets not subject to amortization and the residual goodwill, which also represents the expected future economic benefits, do not have defined useful lives, and will have their recoverability tested at least annually by Management.

This purchase of shares represented an increase in the interest of ITAÚSA, and most of the identifiable assets and liabilities were recorded in ITAÚSA based on criteria that were similar to those for previously recorded operations, before the increase in interest. Likewise, the same approach was followed for the income, expenses and net income of ITAÚSA.

NOTE 24 - POST-EMPLOYMENT BENEFITS

As prescribed in CPC 33 / IAS 19 - "Employee Benefits", we present the policies adopted by subsidiaries of ITAÚSA in relation to employee benefits, as well as the accounting procedures adopted.

ITAÚSA's subsidiaries in Brazil are part of a group of companies that sponsor Fundação Itaúsa Industrial, a not-for-profit organization the purpose of which is to manage private plans for the concession of bonus plans or supplementary income or benefits similar to those conferred by the official government retirement plan. Fundação Itaúsa manages a defined contribution plan – PAI - CD (the "CD Plan") and a defined benefit plan – BD (the "BD Plan").

Employees hired by the industrial and services area companies have the option of voluntarily participating in the CD Plan, managed by Fundação Itaúsa Industrial.

(a) Defined contribution plan - CD Plan

This plan is offered to all employees of sponsor companies and had 9,047 participants at June 30, 2016 (9,356 at December 31, 2015).

The CD Plan (an individual retirement plan) offers no actuarial risk and the investment risk is borne by the participants.

Pension Program Fund

Contributions made by sponsors that remained in the plan because the participants had opted for redemption or early retirement, formed the Formed the Pension Fund which, according to the internal rules of the plan, has been used to offset contributions made by the sponsors.

The amount recorded in the balance sheet under "Other financial assets" (Note 6a) is R\$ 115 (R\$ 119 at December 31, 2015). The amount of R\$ 4 was recognized in the results (No amount was recorded in result at June 30, 2015).

(b) BD Plan

This plan has as its basic purpose the granting of benefits that, as a lifetime monthly income, are intended to supplement, pursuant to its terms, the income paid by the official government retirement plan. This plan is no longer available, which means that no new participants will be admitted to it.

The plan includes the following benefits: a supplement to the governmental retirement plan, payable based on the time of contribution, special circumstances, age, disability, lifetime monthly income, retirement premium and death bonus.

Main assumptions used in actuarial valuation of retirement plans

	06/30/2016	06/30/2015
Discount rate	12.60% p.a.	11.66% p.a.
Mortality table (1)	AT-2000	AT-2000
Turnover	Null	Null
Future salary growth	7.38 % p.a.	7.59 % p.a.
Growth of the pension benefit /plans	5.00 % p.a.	5.20 % p.a.
Inflation	5.00 % p.a.	5.20 % p.a.

(1) The mortality tables adopted correspond to those disclosed by the Society of Actuaries, the North American entity equivalent to the Brazilian Institute of Actuarial Science, which reflects a 10% increase in the probability of survival compared to the respective basic tables; the life expectancies in years according to the AT-2000 mortality table for participants of 55 years of age are 27 and 31 years for men and women, respectively.

NOTE 25 - SEGMENT INFORMATION

In accordance with the standards in force, an operating segment may be understood as a component of an entity:

- (a) that engages in business activities from which it may earn revenues and incur expenses (including revenues and expenses relating to transactions with other components of the same entity);
- (b) whose operating results are regularly reviewed by the entity's chief operating decision makers in order to make decisions about resources to be allocated to the segment and assess its performance;
- (c) for which discrete financial information is available.

The operating segments of ITAÚSA were defined according to the reports submitted to the Board of Directors for decision-making. Therefore, the segments are divided into the Financial Services Area and the Industrial Area.

ITAÚSA is a holding company and its subsidiaries are: Duratex, Elekeiroz and Itautec, which operate in the industrial area, and Itaú Unibanco Holding, under ITAÚSA's joint control and operating in the financial area.

The Itaúsa subsidiaries have independence with regard to defining their differentiated and specific standards in the management and segmentation of their respective businesses.

Financial Services Area

Itaú Unibanco Holding is a banking institution that offers, directly or through its subsidiaries, a broad range of credit and other financial services to a diversified client base of individuals and companies in and outside Brazil.

ITAÚSA exercises joint control over the businesses of Itaú Unibanco Holding; the jointly-controlled entities were accounted for under the equity method and were not consolidated.

The complete financial statements of Itaú Unibanco Holding for the period from January 1, 2016, to June 30, 2016, are available at the following website www.itau-unibanco.com.br/ri.

Industrial Area

In the industrial segment we have a broad range of companies; for this reason, we have separated information by company. A brief description of the products manufactured by each company is as follows:

- I) Duratex manufactures bathroom porcelain and metals, and the respective fittings and electronic showers, with the Deca and Hydra brands, which are distinguished by their wide range of products, bold design, and superior quality. Duratex also produces wood panels from pine and eucalyptus, largely used in the manufacture of furniture, mainly fiberboard, chipboard and medium, high and super-density fiberboards, better known as MDF, HDF and SDF, from which laminated flooring (Durafloor) and ceiling and wall coatings are manufactured.
- II) Elekeiroz operates in the chemical market and is engaged in the manufacturing and sale of chemical and petrochemical products in general, including third parties' products, and imports and exports. The company's production capacity exceeds 700 thousand tons of chemical products per year in its industrial units, and the products are basically intended for the industrial sector, particularly for the civil construction, clothing, automotive and food industries.
- III) Itautec's main business is holding an interest in companies in Brazil and abroad, particularly in companies engaged in the manufacture and sale of commercial and banking automation equipment and the provision of services.

	January to	FINANCIAL SERVICES AREA	IND	CONSOLIDATED		
	June	Itaú Unibanco Holding	Duratex	Elekeiroz	Itautec	ITAUSA ⁽¹⁾
Total assets	2016	1,316,342	9,374	704	134	56,738
I Oldi doselo	2015	1,133,898	8,860	699	240	50,816
(2)	2016	103,338	1,914	392	5	6,676
Operating revenues (2)	2015	88,345	1,967	407	18	6,440
Net income	2016	11,710	(29)	(28)	(14)	4,180
THE HIGHTIE	2015	11,518	107	(12)	(21)	3,865
Stockholders' equity	2016	117,583	4,560	427	57	49,584
Stockholders equity	2015	103,959	4,687	453	88	44,635
Annualized return on every constitution (9/) (3)	2016	20.7%	-1.3%	-12.7%	-42.8%	17.2%
Annualized return on average equity (%)	2015	23.0%	4.6%	-5.4%	-43.0%	17.8%
Internal found generation (4)	2016	63,704	365	(18)	(8)	212
Internal fund generation (4)	2015	26,054	490	5	(16)	405

⁽¹⁾ITAÚSA CONSOLIDATED includes: the consolidation of 100% of the subsidiaries and is net of consolidation elimination and unrealized results of intercompany transactions and the amounts for Itaú Unibanco Holding that were not consolidated and are now being accounted for under the equity method.

- (2) Operating revenue by area of operations was obtained as follows:
 - Itaú Unibanco Holding: interest and similar income, dividend income, net gain (loss) from investment securities and derivatives, banking service fees, income from insurance, private pension and capitalization operations before claim and selling expenses and other income.
 - Duratex, Itautec and Elekeiroz: sales of products and services.
 - ITAÚSA CONSOLIDATED: sales of products and services and the share income of associates and joint ventures.
- (3) Represents the ratio of net income for the year and the average equity ((Dec15 + Mar + Jun) / 3).
- (4) Refers to funds arising from operations as reported in the statement of cash flows.
- Note: Net Income, Stockholders' equity and ROE of Itaú Unibanco correspond to results attributable to controlling stockholders.

 As from the second quarter of 2016, Itaú CorpBanca was consolidated in Itaú Unibanco financial statements.

NOTE 26 - RELATED PARTIES

Transactions between related parties are carried out based on the amounts, maturities and average rates in accordance with normal market practices on the respective dates, as well as under reciprocal conditions.

Transactions between companies included in the consolidation were eliminated from the consolidated financial statements. The transaction terms take into consideration the absence of risk.

The transactions with these related parties are mainly characterized as follows:

a) Related parties

	Assets/(Liabilities)		Revenue/(Expenses)	
	06/30/2016	12/31/2015	01/01 to 06/30/2016	01/01 to 06/30/2015
Financial investments	116	233	10	11
Itaú Unibanco S.A.	116	233	10	11
Customers	49	43	88	96
Other Related Parties (*)	49	43	88	96
Banking service fees	-	-	(3)	(2)
Itaú Corretora S.A	-	-	(1)	-
Itaú Unibanco S.A.	-	-	(1)	(1)
Itaú Seguros	-	-	(1)	(1)
Total	165	276	95	105

^(*) Refers basically to the operations for the sale of Duratex S.A.'s goods to Leo Madeiras Maqs. E Fer. S.A. and Leroy Merlin Cia. Bras. de Bricolagem.

In addition to the aforementioned operations, ITAÚSA and non-consolidated related parties, as an integral part of agreement for the apportionment of common costs, recorded in "General and administrative expenses", the amount of R\$ 3 (R\$ 2 from January 1 to June 30, 2015) due to the use of a common shared-structure.

As at June 30, 2016 it was not necessary to make an allowance for doubtful accounts.

b) Guarantees provided

In addition to these transactions, there are guarantees provided by ITAÚSA, endorsements, sureties and others, as follows:

	06/30/2016	12/31/2015
Duratex S.A.	272	330
Elekeiroz S.A.	122	110
Itautec S.A.	26	33
Total	420	473

c) Compensation of key personnel

The compensation of members of ITAÚSA and its subsidiaries' management was as follows:

	01/01 to 06/30/2016	01/01 to 06/30/2015
Compensation	17	18
Profit sharing	9	6
Stock options	3	2
Total	29	26

NOTE 27 – MANAGEMENT OF FINANCIAL RISKS

I - Financial risk factors

In order to understand the risks inherent in ITAÚSA'S activities, it is important to understand that its business objective is the management of investments in its companies. Accordingly, the risks to which ITAÚSA is subject are those that are managed by its subsidiaries and affiliates.

In terms liquidity risk, ITAÚSA's cash flow forecast is made by Management, which monitors the continuous forecasts of liquidity requirements to ensure that it has sufficient cash to meet operating needs, mainly the payment of dividends and interest on capital and the settlement of other obligations assumed.

ITAÚSA's excess cash is invested in government securities and investment fund quotas.

At the reporting date, ITAÚSA had cash and cash equivalents amounting to R\$ 643 (R\$ 802 at December 31, 2015), which are expected readily generate to cash inflows to manage the liquidity risk.

With the purpose of maintaining investments at acceptable risk levels, new investments or increases in interests are discussed at a joint meeting of ITAÚSA's Executive Board and Board of Directors.

We present below the main risks associated with ITAÚSA's subsidiaries:

a) Market risk

(i) Foreign currency risk

Changes in foreign exchange rates may result in a decrease in asset amounts or an increase in liability amounts. The foreign exchange risk derives from future commercial operations, assets and liabilities recognized and net foreign investments.

In view of certain risk management procedures, which aim to minimize the foreign exchange exposure, hedge mechanisms are in place to protect most of the foreign exchange exposure.

(ii) Derivative operations

In derivative operations there are no checks, monthly settlements or margin calls, and the contract is settled upon maturity, and recorded at fair value, taking into account market conditions such as terms and interest rates.

We present below the types of contract in place in subsidiaries:

- Swap contracts US\$ x CDI: this type of operation aims at changing debts expressed in US dollars into debts indexed to the CDI;
- Swap contracts fixed rate x CDI: this type of operation aims to change debts at fixed interest rates into debts indexed to the CDI;
- The fair value of financial instruments was valued based on the estimated present value, both for the long and short positions, and the resulting difference between these positions gives rise to the swap market value.

The following table summarizes the fair value of derivative financial instruments:

	Notional amount	Fair value	Accumulated effect			
	06/30/2016	06/30/2016	Amount receivable	Amount payable		
Swap contracts	-	90	98	(9)		
Asset position	1,130	1,272	98	(9)		
Foreign currency (US\$ and EUR)	960	1,083	98	(4)		
Fixed rate	170	189	-	(5)		
Liability position	(1,130)	(1,182)	-	-		
CDI	(1,130)	(1,182)	-	-		
Futures contracts (NDF)	49	49	-	-		
Agreement of Sale	49	49	-	-		
NDF	49	49	-	-		

	Notional amount	Fair value	Accumulated effect		
	12/31/2015	12/31/2015	Amount receivable	Amount payable	
Swap contracts	19	365	375	(8)	
Asset position	1,199	1,568	375	(8)	
Foreign currency (US\$ and EUR)	1,009	1,393	375	-	
Fixed rate	190	175	-	(8)	
Liability position	(1,180)	(1,203)	-	-	
CDI	(1,180)	(1,203)	-	-	
Futures contracts (NDF)	61	62	-	-	
Agreement of Sale	61	62	-	-	
NDF	61	62	-	-	

The gains or losses on operations shown in the table were offset in the interest and foreign currency, asset and liability positions, the effects of which are presented in the financial statements.

Sensitivity analysis

We present below the sensitivity analysis of financial instruments, including derivatives, describing the risks that may give rise to material losses to ITAÚSA and its subsidiaries, with a Probable Scenario (Base Scenario) and two other scenarios, pursuant to the provisions of CVM Instruction No. 475/08, representing 25% and 50% impairment of the risk variable considered.

For the risk variable rates used in the Probable Scenario, BM&FBOVESPA / Bloomberg quotations were used for the respective maturity dates.

Risk	Instrument/Operation	Description	Probable Scenario	Possible Scenario	Remote Scenario
Interest rate	Swap – Fixed/ CDI	Increase - CDI	(5)	(8)	(11)
interest rate	Hedged item: loans at fixed rates	iliciease - CDI	5	8	11
	Swap - US\$ / CDI (Res. 4131)	Drop - US\$	(21)	(357)	(692)
	Hedged item: debt in foreign currency (US\$)	(Increase US\$)	21	357	692
	NDF (US\$)	Drop - US\$	1	(10)	(25)
	Hedged item: debt in foreign currency (US\$)	(Increase US\$)	(1)	10	25
	Exports receivable	(Drop - US\$)	-	(6)	(12)
Foreign		Increase - US\$	-	6	12
exchange	BNDES – revolving credit	Drop - US\$	(3)	4	8
		(Increase US\$)	-	(4)	(8)
	Advances on exchange contracts – foreign	Drop - US\$	-	6	11
	exchange discount	(Increase US\$)	-	(6)	(11)
	Foreign cumplions	Drop - US\$	-	2	4
	Foreign suppliers	(Increase US\$)	-	(2)	(4)
Total			(3)	-	-

(iii) Cash flow risk or fair value associated with interest rate

The cash invested earns interest indexed to the CDI variation percentage, with redemption guaranteed by the issuing banks in accordance with the contracted rates. There are no other relevant assets the results of which are directly affected by changes in market interest rates.

For liabilities, the interest rate risk derives from long-term loans. Most of these loans are indexed to the Brazilian long-term interest rate ("TJLP"), a rate aimed at encouraging long-term investments in the production sector, which is historically lower than the financing rates in the market.

The risk associated with these contracted interest rates is monitored from the beginning of the financing, and the institution's policy is to monitor the changes in and projections of the interest market, analyzing any possible need or opportunity to contract hedges for these operations.

b) Credit risk

The sales policy is directly associated with the credit risk level to which the institution is willing to be exposed in the course of business. Diversifying the receivables portfolio and selecting clients, as well as monitoring sales financing terms and individual credit limits, are among the procedures adopted to minimize default levels or losses in the realization of accounts receivable.

Regarding financial and other investments, the company's policy is to work together with prime institutions and refrain from having investments concentrated in a single economic group.

c) Liquidity risk

This is the risk that ITAÚSA and its subsidiaries will not have net funds that are sufficient to meet their financial commitments, as a result of the mismatch of terms or volume between the scheduled receipts and payments. Assumptions regarding future reimbursements and receipts, monitored on a daily basis by the treasury area, are established in order to manage the liquidity of cash in domestic and foreign currencies.

The table below shows the maturities of financial liabilities and accounts payable to suppliers at the balance sheet date:

06/30/2016	Less than 1 year	From 1 to 2 years	From 3 to 5 years	Over 5 years
Loans and financing	925	743	1,976	10
Suppliers and other payables	319	1	-	35
Total	1,244	744	1,976	45
12/31/2015	Less than 1 year	From 1 to 2 years	From 3 to 5 years	Over 5 years
Loans and financing	676	1,180	1,235	7

1,183

1,235

29

36

441

1,117

II - Estimated fair value

Total

Suppliers and other payables

It is assumed that the balances of trade accounts receivable and trade accounts payable at their carrying amounts less impairment are close to their fair values. The fair values of financial assets and liabilities, for disclosure purposes, are estimated by discounting the future contractual cash flow at the interest rate in force in the market, which is available for ITAÚSA and its subsidiaries for similar financial instruments.

The financial statements are in conformity with CPC 40 / IFRS 7 – "Financial Instruments: Evidence" measured in the balance sheet at fair value, which requires the disclosure of these measurements using the following hierarchy levels:

- · Level 1: prices (unadjusted) quoted for identical assets or liabilities in active markets;
- Level 2: information, in addition to quoted prices, included in level 1, which is adopted by the market for assets or liabilities, either directly (that is, as prices) or indirectly (that is, as price derivatives);

• Level 3: inputs for assets or liabilities not based on the data adopted by the market (that is, non-observable inputs).

In the following table, we present the consolidated financial instruments by level:

	Level	06/30/2016	12/31/2015
Assets: (1)		4,660	4,628
Cash and cash equivalents	1	33	80
Cash and cash equivalents	2	2,323	2,094
Subordinated financial bills	2	61	61
Financial treasury bills	1	234	221
Trade accounts receivable	2	955	996
Dividends and interest on capital	2	727	835
Deposits as guarantees for contingent liabilities	2	94	104
Other assets	2	233	237
Liabilities:		5,147	5,139
Loans, financing and debentures	2	3,653	3,098
Suppliers / other expenses	2	355	473
Dividends and interest on capital	2	1,139	1,568

⁽¹⁾ The fair values of interests in unconsolidated joint ventures are reported in note 8 l.

NOTE 28 - HELD-FOR-SALE ASSETS

In accordance with the meeting held on February 25, 2015, the members of Itautec's Board of Directors unanimously resolved to approve Itautec's intention to exercise the put option in relation to the 30% interest it held in Oki Brasil.

Accordingly, as from February 2015, Itautec's investment in the capital stock of Oki Brasil is now stated under two headings, since its fair value is higher than the book value, as follows:

- "Held-for-sale assets", amounting to R\$ 38;
- "Other financial assets", amounting to of R\$ 9 (R\$ 6 at December 31, 2015), corresponding to the difference between the book value and the fair value adjusted to the put option's present value.

On February 26, 2016, the parties entered into an Amendment to the Stockholders' Agreement by means of which ITAÚSA, through its subsidiary Itautec, subscribed 1,717,650 new shares in the capital increase of Oki Brasil and paid up, on March 8, 2016, R\$ 20 out of a total of R\$ 148 subscribed and paid, so that the ITAÚSA's total investment now corresponds to 16.2% of Oki Brasil's capital.

At the meeting held on March 31, 2016, Itautec's Board of Directors approved the intention of selling these new shares of Oki Brasil (additional put option) in January 2020, as set forth in the Amendment to the Stockholders' Agreement. Thus, as from March 2016, this additional investment of Itautec in Oki Brasil's capital has also been classified in the accounting books as "Held-for-sale assets" in the amount of R\$ 20.

As of March 2016, this additional investment by Itautec in Oki Brasil's capital has been classified in:

- "Held-for-sale assets", in the amount of R\$ 20, at June 30, 2016;
- "Other financial assets", in the amounting of R\$ 1, corresponding to restatement.

At June 30, 2016 and December 31, 2015, the Itautec's "Held-for-sale Assets" amount to R\$ 58.

NOTE 29 – INVESTMENT PROPERTY

Investment Property	Land	Buildings	Facilities	Total	
Balance at 12/31/2015	2	28	-	30	
Changes from 01/01 to 06/30/2016		(1)	-	(1)	
Depreciation	-	(1)	-	(1)	
Balance at 06/30/2016					
Cost	2	52	2	56	
Accumulated depreciation	-	(25)	(2)	(27)	
Net book value	2	27	-	29	

At June 30, 2016, rental revenue from properties for investments totaled R\$ 3 (R\$ 3 at June 30, 2015). This property, located in the city of Jundiaí, State of São Paulo (land, building and facilities), is rented by subsidiary Itautec to Oki Brasil Ind. Com. Produtos Tecnologia em Automação S.A..

NOTE 30 - SUBSEQUENT EVENTS

Purchase of shares to be held in treasury

On July 14, 2016, 26,819,000 common shares were purchased by ITAÚSA to be held in treasury, at the total cost of R\$ 204.

Defined Benefit Plan - Allocation of Special Reserve

The allocation of a portion of the Special Reserve of the Defined Benefit Plan, managed by Fundação Itaúsa Industrial, to the sponsors and participants of the plan, was approved by Brazilian Superintendency of Supplementary Retirement Plans (Previc) on July 4, pursuant to Ordinance No. 306, published in the Federal Official Gazette (DOU) of July 5, 2016. In accordance with the request approved, it will be incumbent upon Itaúsa's subsidiaries to return an amount of R\$ 16 (June values).

The aforementioned amount will received in thirty six (36) monthly and consecutive installments in last business day of each month, starting in July 2016, already restated in accordance with the return on investments of respective Defined Benefit Plan up to the month previous to the credit.

INDEPENDENT AUDITORS' REVIEW REPORT ON THE INDIVIDUAL AND CONSOLIDATED INTERIM FINANCIAL STATEMENTS

To the Shareholders and Management of **Itaúsa – Investimentos Itaú S.A.**São Paulo - SP

Introduction

We have reviewed the individual balance sheet of **Itaúsa - Investimentos Itaú S.A. (Company)** as of June 30, 2016 and the related individual statements of income, comprehensive income and cash flows for the quarter and semester then ended and of changes in shareholders' equity for the semester then ended, as well as a summary of the main accounting practices and other notes.

We have also reviewed the consolidated balance sheet of **Itaúsa - Investimentos Itaú S.A.** and its controlled companies (Consolidated) as of June 30, 2016 and the related consolidated statements of income, comprehensive income and cash flows for the quarter and semester then ended and of changes in shareholders' equity for the semester then ended, as well as a summary of the main accounting practices and other notes.

The Company's management is responsible for the fair presentation and preparation of the individual interim financial statements in accordance with Technical Pronouncement CPC 21 (R1) – Interim Financial Statements, issued by the Committee of Accounting Pronouncements (CPC), and of the consolidated interim financial statements in accordance with Technical Pronouncement CPC 21 (R1) – Interim Financial Statements and with the International Accounting Standard IAS 34 – Interim Financial Reporting issued by the International Accounting Standards Board (IASB). Our responsibility is to express an opinion on the interim information based on our review.

Scope of the review

We conducted our review in accordance with Brazilian and international standards for reviewing interim financial information (NBC TR 2410 and ISRE 2410 – "Review of Interim Financial Information Performed by the Independent Auditor of the Entity"). An interim review consists principally of applying analytical and other review procedures, and making enquiries of and having discussions with persons responsible for financial and accounting matters. An interim review is substantially less in scope than an audit conducted in accordance with auditing standards. An interim review does not provide assurance that we would become aware of any or all significant matters that might be identified in an audit. Accordingly, we do not express such an audit opinion.

Conclusion on the individual interim financial statements

Based on our review, nothing has come to our attention that causes us to believe that the accompanying individual interim financial statements referred to above do not present fairly, in all material respects, the financial position of the Company at June 30, 2016, the results of its operations and cash flows for the quarter and semester then ended, in accordance with Technical Pronouncement CPC 21 (R1) - Interim Financial Statements.

Conclusion on the consolidated interim financial statements

Based on our review, nothing has come to our attention that causes us to believe that the accompanying consolidated interim financial statements referred to above do not present fairly, in all material respects, the financial position of **Itaúsa – Investimentos Itaú S.A. and its controlled companies** at June 30, 2016, the consolidated results of its operations and cash flows for the quarter and semester then ended, in accordance with Technical Pronouncement CPC 21 (R1) - Interim Financial Statements and International Accounting Standard IAS 34 - Interim Financial Reporting, issued by IASB.

Other issues

Interim statements of value added

We have also reviewed the Individual and Consolidated interim statements of value added for the quarter and semester ended June 30, 2016. These statements are the responsibility of the company's management and are presented as supplementary information. These statements were submitted to the same review procedures previously described and based on our review, we are not aware of any fact that would lead us to believe that they have not been fairly stated, in all material respects, in relation to the interim financial statements, Company and Consolidated, taken as a whole.

The accompanying financial statements have been translated into English for the convenience of readers outside Brazil.

São Paulo, August 08, 2016.



BDO RCS Auditores Independentes SS CRC 2 SP 013846/O-1

Jairo da Rocha Soares Accountant CRC 1 SP 120458/O-6

Report on Review

To the Board of Directors and Shareholders of Itaúsa – Investimentos Itaú S.A.

Introduction

We have reviewed the accompanying interim balance sheet of Itaúsa - Investimentos Itaú S.A. ("Parent Company") as at June 30, 2016 and the related statements of income, comprehensive income and cash flows for the three and six-month period then ended and the statement of changes in equity for the six-month period then ended, and notes, comprising a summary of significant accounting policies and other explanatory notes.

We have also reviewed the accompanying consolidated interim balance sheet of Itaúsa - Investimentos Itaú S.A. and its subsidiaries ("Consolidated") as at June 30, 2016 and the related consolidated statements of income, comprehensive income and cash flows for the three and six-month period then ended and the statement of changes in equity for the six-month period then ended, and a summary of significant accounting policies and other explanatory notes.

Management is responsible for the preparation of the Parent Company interim financial statements in accordance with the accounting standard CPC 21, Interim Financial Reporting, of the Brazilian Accounting Pronouncements Committee (CPC), and of the Consolidated interim financial statements in accordance with accounting standard CPC 21 and International Accounting Standard (IAS) 34 - Interim Financial Reporting issued by the International Accounting Standards Board (IASB). Our responsibility is to express a conclusion on these interim financial statements based on our review.

Scope of review

We conducted our review in accordance with the Brazilian and International Standards on Reviews of Interim Financial Information (NBC TR 2410 – Review of Interim Financial Information Performed by the Independent Auditor of the Entity and ISRE 2410 – Review of Interim Financial Information Performed by the Independent Auditor of the Entity, respectively). A review of interim information consists of making inquiries, primarily of persons responsible for financial and accounting matters, and applying analytical and other review procedures. A review is substantially less in scope than an audit conducted in accordance with Brazilian and International Standards on Auditing and consequently does not enable us to obtain assurance that we would become aware of all significant matters that might be identified in an audit. Accordingly, we do not express an audit opinion.

Conclusion on the Parent Company interim financial statements

Based on our review, nothing has come to our attention that causes us to believe that the accompanying Parent Company interim financial statements referred to above do not present fairly, in all material respects, the financial position of Itaúsa – Investimentos Itaú S.A. at June 30, 2016, and its financial performance and cash flows for the three and six-month period ended June 30, 2016, in accordance with CPC 21 - Interim Financial Reporting.

Conclusion on the Consolidated interim financial statements

Based on our review, nothing has come to our attention that causes us to believe that the accompanying Consolidated interim financial statements referred to above do not present fairly, in all material respects, the financial position of Itaúsa – Investimentos Itaú S.A. and its subsidiaries, at June 30, 2016 and their financial performance and the cash flows for the three and six-month period ended June 30, 2016, in accordance with CPC 21 - Interim Financial Reporting and IAS 34 - Interim Financial Reporting issued by the IASB.

Other matters

We have also reviewed the Parent Company and Consolidated interim statements of value added for the three and six-month period ended June 30, 2016. These statements are the responsibility of the company's management, and are presented as supplementary information. These statements have been submitted to the same review procedures described above and, based on our review, nothing has come to our attention that causes us to believe that they are not prepared, in all material respects, in relation to the interim financial statements taken as a whole.

São Paulo, August 08, 2016.

PricewaterhouseCoopers Auditores Independentes CRC 2SP000160/O-5

Washington Luiz Pereira Cavalcanti Accountant CRC 1SP172940/O-6

ITAÚSA - INVESTIMENTOS ITAÚ S.A.

CNPJ 61.532.644/0001-15

A Publicly Listed Company

NIRE 35300022220

OPINION OF THE FISCAL COUNCIL

The members of Fiscal Council of **ITAÚSA - INVESTIMENTOS ITAÚ S.A.** (Itaúsa) have proceeded to examine the account statements for the quarter ending June 30, 2016, which were reviewed by BDO RCS Auditors Independents S/S (BDO) as independent auditors, pursuant to the statutory requirements including those relating to the regulations issued by the Brazilian Securities and Exchange Commission. Pursuant to the practices of Corporate Governance, these account statements have also been reviewed by PricewaterhouseCoopers Auditors Independents (PwC), as Conglomerate's independent auditor, including of the controlling company of Itaúsa. Both the independent auditors issued unqualified reports.

The Fiscal Councilors have verified the exactness of the elements examined and in the light of the opinions of BDO and PwC mentioned above, understand that these documents adequately reflect the equity situation, the financial position and the activities of Itaúsa in the period. São Paulo (SP), August 8, 2016. (signed) Tereza Cristina Grossi Togni – President; Alexandre Barenco Ribeiro, Flavio Cesar Maia Luz, José Maria Rabelo and Paulo Ricardo Moraes Amaral – Councilors.

ALFREDO EGYDIO SETUBAL Investor Relations Officer